

PRELIMINARY ENROLLMENT REPORTS HIGH DEMAND REPORTS HEADCOUNT ATTRITION SUMMARY

Summer 2003

Data as of July 21, 2003

Office of Institutional Effectiveness
Austin Community College
Prepared by Ziv Shafir



Preliminary Enrollment Report Summer 2003

NOTES

- > Data includes active Summer sections through July 21, 2003 (July 29, 2003 was the last day to withdraw).
- > Due to the increase in web registration, comparisons to reports from previous years should be taken into consideration when examining tables 6 9.
- > Enrollment and contact hours based on uncombined section counts. Thus, for example, enrollment and contact hours are counted separately for sections of PSYC-2319 (primary course of Social Psychology) and SOCI-2326 (non-primary course of Social Psychology).
- TABLE 2 Extension Centers include Akins, Bastrop, Fredericksburg, Georgetown, Hays, Lockhart, Round Rock, San Marcos (High School and Lamar Center).
- TABLE 3 Aggregation of zip codes into regions has been redefined (beginning Fall 2001). Please be advised when comparing to previous Preliminary Enrollments Reports.
 - Enrollments may be duplicated across locations.
- TABLE 6 A number of telecommunicated courses did not have designated meeting times.
- TABLE 7 & 8 Calculations of "Enrolled at ACC" were based on students who did not find another course. Unduplicated at course level.

Abbreviations: CYP - Cypress; EVC - Eastview; NRG - Northridge; PIN - Pinnacle; RGC - Rio Grande; RVS - Riverside (6 "Main Locations"). EXT - Extension Centers; TEL - Telecommunicated; SIT - Site-Based

DISCRIMINATION

Employment at the College and access to its programs or activities shall not be limited on the basis of race, color, creed, national origin, religion, age, gender, sexual orientation, political affiliation, or physical disability. ACC will take steps to ensure that the lack of English language skills will not be a barrier to admission and participation in all educational and vocational programs. All recruitment and admissions material complies with section 504 of the Rehabilitation act of 1973, as amended, and the Americans with Disabilities Act (ADA). Inquiries regarding ACC's compliance with ADA, or requests for accommodations for persons with disabilities can be directed to:

EEO/ADA/Affirmative Action Coordinator 5930 Middle Fiskville Rd., Austin, TX 78752-4390 512-223-7572 (voice) 1-800-735-2989 (Texas Relay Service TDD)

Preliminary Enrollment Report Summer 2003

Table of Contents

		<u>Page</u>
1.	Unduplicated Student Headcount - College-wide	5
2.	Uncombined Sections (Made & Canceled), Enrollments, and Contact Hours by Location	5
3.	Duplicated Headcount by Location and Local Zip Code	7
4.	Uncombined Sections, Enrollments, and Contact Hours by Location and Department	15
5.	Enrollments and Contact Hours by Department (in Descending Order of Contact Hours)	31
6.	Campus High Demand Report - Duplicated Students Turned Away by Location, Course, and Time	35
7.	Headcount Attrition Summary - Final Status of Students Who Want Full Classes - Unduplicated at Course Level (in Descending Order of "Did not find another") - All Locations	45
8.	Headcount Attrition Summary - Final Status of Students Who Want Full Classes - Unduplicated at Course Level (in Descending Order of "Did not find another") - Main Locations	57
9.	Headcount Attrition History - Summer Terms 1999 - 2003	67




Preliminary Enrollment Report Summer 2003

1. Unduplicated Student Headcount College-wide

21,463

2. Uncombined Sections (Made & Canceled), Enrollments, and Contact Hours by Location

	Made	% Made			Contact	% Contact	Canceled	% Canceled
Location	Sections	Sections	Enrollment	% Enrollment	Hours	Hours	Sections	Sections
Cypress	75	4.2%	1,559	4.3%	93,440	4.4%	2	1.5%
Eastview	56	3.1%	720	2.0%	48,320	2.3%	8	6.1%
Northridge	442	24.7%	8,609	23.6%	508,696	23.7%	36	27.3%
Pinnacle	77	4.3%	1,628	4.5%	95,152	4.4%	10	7.6%
Rio Grande	364	20.3%	8,227	22.6%	493,584	23.0%	21	15.9%
Riverside	410	22.9%	6,387	17.5%	432,312	20.2%	24	18.2%
Extension Centers	61	3.4%	1,305	3.6%	64,480	3.0%	11	8.3%
Telecommunicated	255	14.2%	7,285	20.0%	359,344	16.8%	12	9.1%
Site-Based	50	2.8%	759	2.1%	48,608	2.3%	8	6.1%
TOTAL	1,790	100.0%	36,479	100.0%	2,143,936	100.0%	132	100.0%



Preliminary Enrollment Report Summer 2003

							Location					,
Zip Code Region	Zip Code		CYP	EVC	NRG	PIN	RGC	RVS	EXT	TEL	SIT	Total ¹
Gillespie County	78618	N	0	0	0	0	0	0	4	3	0	6
		% of Location	0.0%	0.0%	0.0%	0.0%	0.0%	0.0%	0.4%	0.1%	0.0%	0.0%
	78624	N	0	0	1	2	7	2	195	6	0	204
		% of Location	0.0%	0.0%	0.0%	0.2%	0.1%	0.0%	20.0%	0.1%	0.0%	1.0%
	78631	N	0	0	0	0	0	0	24	1	1	25
		% of Location	0.0%	0.0%	0.0%	0.0%	0.0%	0.0%	2.5%	0.0%	0.2%	0.1%
	78671	N	0	0	0	0	0	0	5	1	0	6
		% of Location	0.0%	0.0%	0.0%	0.0%	0.0%	0.0%	0.5%	0.0%	0.0%	0.0%
	78675	N	0	0	0	0	0	0	4	0	0	4
		% of Location	0.0%	0.0%	0.0%	0.0%	0.0%	0.0%	0.4%	0.0%	0.0%	0.0%
	Group Total	N	0	0	1	2	7	2	232	11	1	245
		% of Location	0.0%	0.0%	0.0%	0.2%	0.1%	0.0%	23.8%	0.2%	0.2%	1.1%
Burnet County	78605	N	3	0	2	0	0	0	0	1	0	6
		% of Location	0.2%	0.0%	0.0%	0.0%	0.0%	0.0%	0.0%	0.0%	0.0%	0.0%
	78611	N	2	0	6	0	1	2	0	3	1	13
		% of Location	0.2%	0.0%	0.1%	0.0%	0.0%	0.0%	0.0%	0.1%	0.2%	0.1%
	78654	N	0	0	4	5	5	5	0	7	4	26
		% of Location	0.0%	0.0%	0.1%	0.4%	0.1%	0.1%	0.0%	0.1%	0.7%	0.1%
	Group Total	N	5	0	12	5	6	7	0	11	5	45
		% of Location	0.4%	0.0%	0.2%	0.4%	0.1%	0.2%	0.0%	0.2%	0.9%	0.2%
Blanco County	78606	N	0	0	0	2	0	5	10	1	0	17
		% of Location	0.0%	0.0%	0.0%	0.2%	0.0%	0.1%	1.0%	0.0%	0.0%	0.1%
	78635	N	0	0	0	0	1	1	1	0	0	1
		% of Location	0.0%	0.0%	0.0%	0.0%	0.0%	0.0%	0.1%	0.0%	0.0%	0.0%
	78636	N	0	0	1	3	0	1	16	2	0	21
		% of Location	0.0%	0.0%	0.0%	0.2%	0.0%	0.0%	1.6%	0.0%	0.0%	0.1%
	78663	N	0	0	0	0	0	0	1	0	0	1
		% of Location	0.0%	0.0%	0.0%	0.0%	0.0%	0.0%	0.1%	0.0%	0.0%	0.0%
	Group Total	N	0	0	1	5	1	7	28	3	0	40
		% of Location	0.0%	0.0%	0.0%	0.4%	0.0%	0.2%	2.9%	0.1%	0.0%	0.2%

Preliminary Enrollment Report Summer 2003

							Location					
Zip Code Region	Zip Code		CYP	EVC	NRG	PIN	RGC	RVS	EXT	TEL	SIT	Total ¹
Georgetown/N. Williamson County	76527	N	3	0	2	0	0	0	0	0	0	4
		% of Location	0.2%	0.0%	0.0%	0.0%	0.0%	0.0%	0.0%	0.0%	0.0%	0.0%
	76530	N	0	0	0	0	0	0	1	0	0	1
		% of Location	0.0%	0.0%	0.0%	0.0%	0.0%	0.0%	0.1%	0.0%	0.0%	0.0%
	76537	N	0	0	4	0	1	1	0	5	0	8
		% of Location	0.0%	0.0%	0.1%	0.0%	0.0%	0.0%	0.0%	0.1%	0.0%	0.0%
	78626	N	21	1	47	2	7	3	21	28	8	114
		% of Location	1.6%	0.2%	0.8%	0.2%	0.1%	0.1%	2.2%	0.6%	1.4%	0.5%
	78628	N	36	1	66	2	16	14	33	35	3	172
		% of Location	2.7%	0.2%	1.1%	0.2%	0.3%	0.3%	3.4%	0.7%	0.5%	0.8%
	Group Total	N	60	2	119	4	24	18	55	68	11	299
		% of Location	4.6%	0.3%	2.0%	0.3%	0.4%	0.4%	5.6%	1.4%	2.0%	1.4%
Cedar Park/Leander	78613	N	264	6	255	7	84	65	7	182	18	702
		% of Location	20.1%	1.0%	4.3%	0.5%	1.4%	1.5%	0.7%	3.6%	3.2%	3.3%
	78641	N	122	8	137	2	31	38	5	87	8	346
		% of Location	9.3%	1.3%	2.3%	0.2%	0.5%	0.9%	0.5%	1.7%	1.4%	1.6%
	78642	N	7	0	9	0	0	6	1	5	1	27
		% of Location	0.5%	0.0%	0.2%	0.0%	0.0%	0.1%	0.1%	0.1%	0.2%	0.1%
	Group Total	N	393	14	401	9	115	109	13	274	27	1,075
		% of Location	29.9%	2.3%	6.8%	0.7%	2.0%	2.4%	1.3%	5.4%	4.8%	5.0%
Taylor/Hutto/E. Williamson County	76574	N	2	1	10	0	3	3	0	6	4	26
		% of Location	0.2%	0.2%	0.2%	0.0%	0.1%	0.1%	0.0%	0.1%	0.7%	0.1%
	76578	N	0	0	1	0	0	0	0	1	0	2
		% of Location	0.0%	0.0%	0.0%	0.0%	0.0%	0.0%	0.0%	0.0%	0.0%	0.0%
	78615	N	1	0	2	0	1	0	0	4	0	7
		% of Location	0.1%	0.0%	0.0%	0.0%	0.0%	0.0%	0.0%	0.1%	0.0%	0.0%
	78634	N	5	1	13	0	6	4	0	10	0	34
		% of Location	0.4%	0.2%	0.2%	0.0%	0.1%	0.1%	0.0%	0.2%	0.0%	0.2%
		N	8	2	26	0	10	7	0	21	4	69
		% of Location	0.6%	0.3%	0.4%	0.0%	0.2%	0.2%	0.0%	0.4%	0.7%	0.3%

Preliminary Enrollment Report Summer 2003

							Location					i
Zip Code Region	Zip Code		CYP	EVC	NRG	PIN	RGC	RVS	EXT	TEL	SIT	Total ¹
Round Rock	78664	N	40	8	239	1	58	28	31	89	26	431
		% of Location	3.0%	1.3%	4.0%	0.1%	1.0%	0.6%	3.2%	1.8%	4.6%	2.0%
	78681	N	72	3	190	1	32	23	45	84	8	377
		% of Location	5.5%	0.5%	3.2%	0.1%	0.5%	0.5%	4.6%	1.7%	1.4%	1.8%
	78717	N	26	1	59	3	13	8	3	20	7	120
		% of Location	2.0%	0.2%	1.0%	0.2%	0.2%	0.2%	0.3%	0.4%	1.2%	0.6%
	78729	N	39	2	173	5	33	30	9	57	16	299
		% of Location	3.0%	0.3%	2.9%	0.4%	0.6%	0.7%	0.9%	1.1%	2.8%	1.4%
	Group Total	N	177	14	661	10	136	89	88	250	57	1,227
		% of Location	13.4%	2.3%	11.2%	0.8%	2.3%	2.0%	9.0%	5.0%	10.1%	5.7%
V. Travis County	78645	N	29	0	23	0	7	3	1	14	0	65
		% of Location	2.2%	0.0%	0.4%	0.0%	0.1%	0.1%	0.1%	0.3%	0.0%	0.3%
	78669	N	3	0	2	16	7	3	1	5	1	34
		% of Location	0.2%	0.0%	0.0%	1.2%	0.1%	0.1%	0.1%	0.1%	0.2%	0.2%
	78732	N	16	1	22	2	11	4	0	9	1	48
		% of Location	1.2%	0.2%	0.4%	0.2%	0.2%	0.1%	0.0%	0.2%	0.2%	0.2%
	78733	N	3	0	12	22	38	10	3	19	9	107
		% of Location	0.2%	0.0%	0.2%	1.7%	0.6%	0.2%	0.3%	0.4%	1.6%	0.5%
	78734	N	17	1	16	29	32	14	2	25	0	114
		% of Location	1.3%	0.2%	0.3%	2.2%	0.5%	0.3%	0.2%	0.5%	0.0%	0.5%
78738	78738	N	4	2	11	23	21	6	0	12	1	62
		% of Location	0.3%	0.3%	0.2%	1.7%	0.4%	0.1%	0.0%	0.2%	0.2%	0.3%
	Group Total	N	72	4	86	92	116	40	7	84	12	430
		% of Location	5.5%	0.7%	1.5%	6.9%	2.0%	0.9%	0.7%	1.7%	2.1%	2.0%

Preliminary Enrollment Report Summer 2003

							Location					1
Zip Code Region	Zip Code		CYP	EVC	NRG	PIN	RGC	RVS	EXT	TEL	SIT	Total ¹
N.W. Austin	78726	N	45	7	57	6	23	22	5	44	13	181
		% of Location	3.4%	1.1%	1.0%	0.5%	0.4%	0.5%	0.5%	0.9%	2.3%	0.8%
	78730	N	12	1	30	5	25	8	0	19	2	86
		% of Location	0.9%	0.2%	0.5%	0.4%	0.4%	0.2%	0.0%	0.4%	0.4%	0.4%
	78731	N	14	10	204	20	168	57	7	146	13	527
		% of Location	1.1%	1.6%	3.5%	1.5%	2.9%	1.3%	0.7%	2.9%	2.3%	2.5%
	78750	N	71	4	127	6	46	32	8	68	32	333
		% of Location	5.4%	0.7%	2.2%	0.5%	0.8%	0.7%	0.8%	1.4%	5.7%	1.6%
	78759	N	58	12	393	18	172	94	10	193	34	832
		% of Location	4.4%	2.0%	6.7%	1.4%	2.9%	2.1%	1.0%	3.8%	6.0%	3.9%
	Group Total	N	200	34	811	55	434	213	30	470	94	1,959
		% of Location	15.2%	5.6%	13.7%	4.2%	7.4%	4.8%	3.1%	9.3%	16.7%	9.1%
N. Austin	78727	N	30	6	262	6	63	30	6	97	15	424
		% of Location	2.3%	1.0%	4.4%	0.5%	1.1%	0.7%	0.6%	1.9%	2.7%	2.0%
	78728	N	23	6	131	3	32	14	9	31	5	212
		% of Location	1.7%	1.0%	2.2%	0.2%	0.5%	0.3%	0.9%	0.6%	0.9%	1.0%
	78758	N	56	33	621	13	136	119	7	192	22	976
		% of Location	4.3%	5.4%	10.5%	1.0%	2.3%	2.7%	0.7%	3.8%	3.9%	4.5%
	Group Total	N	109	45	1,014	22	231	163	22	320	42	1,612
		% of Location	8.3%	7.4%	17.2%	1.7%	3.9%	3.6%	2.3%	6.4%	7.5%	7.5%
Pflugerville/N.E. Travis County	78660	N	22	12	250	4	62	38	7	65	15	413
		% of Location	1.7%	2.0%	4.2%	0.3%	1.1%	0.9%	0.7%	1.3%	2.7%	1.9%
	78753	N	29	24	348	7	106	100	5	110	20	599
		% of Location	2.2%	3.9%	5.9%	0.5%	1.8%	2.2%	0.5%	2.2%	3.6%	2.8%
	78754	N	4	4	41	1	17	20	1	15	2	88
		% of Location	0.3%	0.7%	0.7%	0.1%	0.3%	0.4%	0.1%	0.3%	0.4%	0.4%
	Group Total	N	55	40	639	12	185	158	13	190	37	1,100
		% of Location	4.2%	6.5%	10.8%	0.9%	3.1%	3.5%	1.3%	3.8%	6.6%	5.1%

Preliminary Enrollment Report Summer 2003

							Location					
Zip Code Region	Zip Code		CYP	EVC	NRG	PIN	RGC	RVS	EXT	TEL	SIT	Total ¹
Central Austin	78701	N	2	2	15	3	73	10	2	35	1	120
		% of Location	0.2%	0.3%	0.3%	0.2%	1.2%	0.2%	0.2%	0.7%	0.2%	0.6%
	78703	N	7	6	59	16	188	51	1	83	10	341
		% of Location	0.5%	1.0%	1.0%	1.2%	3.2%	1.1%	0.1%	1.6%	1.8%	1.6%
	78705	N	22	20	206	49	1,040	268	10	755	6	1,995
		% of Location	1.7%	3.3%	3.5%	3.7%	17.7%	6.0%	1.0%	15.0%	1.1%	9.3%
	78712	N	0	0	1	0	1	0	0	0	0	1
		% of Location	0.0%	0.0%	0.0%	0.0%	0.0%	0.0%	0.0%	0.0%	0.0%	0.0%
	78751	N	10	6	89	8	206	81	4	93	6	403
		% of Location	0.8%	1.0%	1.5%	0.6%	3.5%	1.8%	0.4%	1.8%	1.1%	1.9%
	78752	N	12	15	111	5	78	64	0	56	6	281
		% of Location	0.9%	2.5%	1.9%	0.4%	1.3%	1.4%	0.0%	1.1%	1.1%	1.3%
	78756	N	3	3	38	7	61	28	3	32	4	144
		% of Location	0.2%	0.5%	0.6%	0.5%	1.0%	0.6%	0.3%	0.6%	0.7%	0.7%
	78757	N	16	7	161	9	109	67	4	77	16	389
		% of Location	1.2%	1.1%	2.7%	0.7%	1.9%	1.5%	0.4%	1.5%	2.8%	1.8%
	Group Total	N	72	59	680	97	1,756	569	24	1,131	49	3,674
		% of Location	5.5%	9.7%	11.5%	7.3%	29.8%	12.7%	2.5%	22.5%	8.7%	17.1%
E. Austin	78702	N	1	38	37	6	70	81	2	34	6	221
		% of Location	0.1%	6.2%	0.6%	0.5%	1.2%	1.8%	0.2%	0.7%	1.1%	1.0%
	78721	N	1	25	17	0	28	44	0	21	3	100
		% of Location	0.1%	4.1%	0.3%	0.0%	0.5%	1.0%	0.0%	0.4%	0.5%	0.5%
	78722	N	2	3	31	5	49	35	0	30	2	128
		% of Location	0.2%	0.5%	0.5%	0.4%	0.8%	0.8%	0.0%	0.6%	0.4%	0.6%
	78723	N	9	41	105	9	88	111	4	87	6	370
		% of Location	0.7%	6.7%	1.8%	0.7%	1.5%	2.5%	0.4%	1.7%	1.1%	1.7%
	Group Total	N	13	107	190	20	235	271	6	172	17	819
		% of Location	1.0%	17.5%	3.2%	1.5%	4.0%	6.1%	0.6%	3.4%	3.0%	3.8%

Preliminary Enrollment Report Summer 2003

							Location					•
Zip Code Region	Zip Code		CYP	EVC	NRG	PIN	RGC	RVS	EXT	TEL	SIT	Total ¹
Manor/E.Travis County	78653	N	3	3	42	0	13	20	2	23	3	91
		% of Location	0.2%	0.5%	0.7%	0.0%	0.2%	0.4%	0.2%	0.5%	0.5%	0.4%
	78724	N	3	15	33	1	31	48	1	29	19	137
		% of Location	0.2%	2.5%	0.6%	0.1%	0.5%	1.1%	0.1%	0.6%	3.4%	0.6%
	78725	N	0	4	5	0	4	11	0	6	1	28
		% of Location	0.0%	0.7%	0.1%	0.0%	0.1%	0.2%	0.0%	0.1%	0.2%	0.1%
	Group Total	N	6	22	80	1	48	79	3	58	23	256
		% of Location	0.5%	3.6%	1.4%	0.1%	0.8%	1.8%	0.3%	1.2%	4.1%	1.2%
S.W. Austin/S.W. Travis County	78735	N	3	1	25	50	65	30	0	50	3	188
		% of Location	0.2%	0.2%	0.4%	3.8%	1.1%	0.7%	0.0%	1.0%	0.5%	0.9%
	78736	N	4	3	11	46	40	23	3	36	9	145
		% of Location	0.3%	0.5%	0.2%	3.5%	0.7%	0.5%	0.3%	0.7%	1.6%	0.7%
	78739	N	2	5	20	53	53	30	2	47	25	201
		% of Location	0.2%	0.8%	0.3%	4.0%	0.9%	0.7%	0.2%	0.9%	4.4%	0.9%
	78746	N	3	1	66	56	192	57	1	81	13	400
		% of Location	0.2%	0.2%	1.1%	4.2%	3.3%	1.3%	0.1%	1.6%	2.3%	1.9%
	78749	N	10	24	91	194	213	143	12	163	21	705
		% of Location	0.8%	3.9%	1.5%	14.7%	3.6%	3.2%	1.2%	3.2%	3.7%	3.3%
	Group Total	N	22	34	213	399	563	283	18	377	71	1,639
		% of Location	1.7%	5.6%	3.6%	30.1%	9.6%	6.3%	1.8%	7.5%	12.6%	7.6%
S.Austin/S.W. Travis County	78652	N	1	1	4	13	8	15	3	7	1	42
		% of Location	0.1%	0.2%	0.1%	1.0%	0.1%	0.3%	0.3%	0.1%	0.2%	0.2%
	78704	N	12	17	135	51	328	261	10	175	16	819
		% of Location	0.9%	2.8%	2.3%	3.9%	5.6%	5.8%	1.0%	3.5%	2.8%	3.8%
	78745	N	17	31	125	128	253	342	9	178	30	913
		% of Location	1.3%	5.1%	2.1%	9.7%	4.3%	7.7%	0.9%	3.5%	5.3%	4.3%
	78748	N	9	25	67	129	162	180	18	152	23	624
		% of Location	0.7%	4.1%	1.1%	9.7%	2.8%	4.0%	1.8%	3.0%	4.1%	2.9%
	Group Total	N	39	74	331	321	751	798	40	512	70	2,398
		% of Location	3.0%	12.1%	5.6%	24.2%	12.8%	17.9%	4.1%	10.2%	12.4%	11.2%

Preliminary Enrollment Report Summer 2003

							Location					,
Zip Code Region	Zip Code		CYP	EVC	NRG	PIN	RGC	RVS	EXT	TEL	SIT	Total ¹
S.E. Austin/S.E. Travis County	78617	N	0	2	5	1	8	28	1	11	0	48
		% of Location	0.0%	0.3%	0.1%	0.1%	0.1%	0.6%	0.1%	0.2%	0.0%	0.2%
	78719	N	0	2	1	0	0	3	0	2	0	6
		% of Location	0.0%	0.3%	0.0%	0.0%	0.0%	0.1%	0.0%	0.0%	0.0%	0.0%
	78741	N	12	54	174	47	415	717	8	354	7	1,430
		% of Location	0.9%	8.8%	2.9%	3.5%	7.1%	16.0%	0.8%	7.0%	1.2%	6.7%
	78742	N	0	1	0	0	3	3	0	2	0	7
		% of Location	0.0%	0.2%	0.0%	0.0%	0.1%	0.1%	0.0%	0.0%	0.0%	0.0%
	78744	N	9	24	67	17	97	180	8	65	3	391
		% of Location	0.7%	3.9%	1.1%	1.3%	1.6%	4.0%	0.8%	1.3%	0.5%	1.8%
	78747	N	1	4	12	6	28	28	2	19	0	80
		% of Location	0.1%	0.7%	0.2%	0.5%	0.5%	0.6%	0.2%	0.4%	0.0%	0.4%
	Group Total	N	22	87	259	71	551	959	19	453	10	1,962
Hays County		% of Location	1.7%	14.2%	4.4%	5.4%	9.4%	21.5%	2.0%	9.0%	1.8%	9.1%
	78610	N	0	2	10	18	24	42	18	24	0	112
		% of Location	0.0%	0.3%	0.2%	1.4%	0.4%	0.9%	1.8%	0.5%	0.0%	0.5%
	78619	N	0	0	1	3	4	1	0	3	0	11
		% of Location	0.0%	0.0%	0.0%	0.2%	0.1%	0.0%	0.0%	0.1%	0.0%	0.1%
	78620	N	1	0	4	31	22	12	0	21	3	84
		% of Location	0.1%	0.0%	0.1%	2.3%	0.4%	0.3%	0.0%	0.4%	0.5%	0.4%
	78640	N	1	11	10	9	15	41	26	28	2	123
		% of Location	0.1%	1.8%	0.2%	0.7%	0.3%	0.9%	2.7%	0.6%	0.4%	0.6%
	78666	N	2	9	15	16	57	71	120	61	2	305
		% of Location	0.2%	1.5%	0.3%	1.2%	1.0%	1.6%	12.3%	1.2%	0.4%	1.4%
	78676	N	0	0	4	8	5	10	7	7	1	34
		% of Location	0.0%	0.0%	0.1%	0.6%	0.1%	0.2%	0.7%	0.1%	0.2%	0.2%
	78737	N	0	1	9	38	22	16	1	21	3	91
		% of Location	0.0%	0.2%	0.2%	2.9%	0.4%	0.4%	0.1%	0.4%	0.5%	0.4%
	Group Total	N	4	23	53	123	149	193	172	165	11	760
		% of Location	0.3%	3.8%	0.9%	9.3%	2.5%	4.3%	17.7%	3.3%	2.0%	3.5%

Preliminary Enrollment Report Summer 2003

							Location					
Zip Code Region	Zip Code		CYP	EVC	NRG	PIN	RGC	RVS	EXT	TEL	SIT	Total ¹
Bastrop County	78602	N	1	5	10	2	16	55	24	15	2	102
		% of Location	0.1%	0.8%	0.2%	0.2%	0.3%	1.2%	2.5%	0.3%	0.4%	0.5%
	78612	N	0	4	6	1	11	14	2	6	2	38
		% of Location	0.0%	0.7%	0.1%	0.1%	0.2%	0.3%	0.2%	0.1%	0.4%	0.2%
	78621	N	2	6	32	1	11	25	5	17	3	85
		% of Location	0.2%	1.0%	0.5%	0.1%	0.2%	0.6%	0.5%	0.3%	0.5%	0.4%
	78650	N	1	0	3	1	1	2	0	1	0	7
		% of Location	0.1%	0.0%	0.1%	0.1%	0.0%	0.0%	0.0%	0.0%	0.0%	0.0%
	78659	N	0	1	1	0	0	1	2	2	0	7
		% of Location	0.0%	0.2%	0.0%	0.0%	0.0%	0.0%	0.2%	0.0%	0.0%	0.0%
	78662	N	0	0	0	1	1	4	1	1	0	•
		% of Location	0.0%	0.0%	0.0%	0.1%	0.0%	0.1%	0.1%	0.0%	0.0%	0.0%
	78953	N	1	0	0	0	2	1	0	2	0	4
		% of Location	0.1%	0.0%	0.0%	0.0%	0.0%	0.0%	0.0%	0.0%	0.0%	0.0%
	78957	N	1	1	3	4	2	18	8	4	0	34
		% of Location	0.1%	0.2%	0.1%	0.3%	0.0%	0.4%	0.8%	0.1%	0.0%	0.2%
	Group Total	N	6	17	55	10	44	120	42	48	7	283
		% of Location	0.5%	2.8%	0.9%	0.8%	0.7%	2.7%	4.3%	1.0%	1.2%	1.3%
Caldwell County	78616	N	0	2	1	0	6	5	2	1	0	14
		% of Location	0.0%	0.3%	0.0%	0.0%	0.1%	0.1%	0.2%	0.0%	0.0%	0.1%
	78644	N	0	3	5	3	6	23	14	9	0	52
		% of Location	0.0%	0.5%	0.1%	0.2%	0.1%	0.5%	1.4%	0.2%	0.0%	0.2%
	78648	N	0	0	0	2	4	6	2	2	0	14
		% of Location	0.0%	0.0%	0.0%	0.2%	0.1%	0.1%	0.2%	0.0%	0.0%	0.1%
	78655	N	0	0	0	0	0	1	7	1	0	ç
		% of Location	0.0%	0.0%	0.0%	0.0%	0.0%	0.0%	0.7%	0.0%	0.0%	0.0%
	78656	N	1	0	0	0	0	1	6	2	0	8
		% of Location	0.1%	0.0%	0.0%	0.0%	0.0%	0.0%	0.6%	0.0%	0.0%	0.0%
	Group Total	N	1	5	6	5	16	36	31	15	0	97
		% of Location	0.1%	0.8%	0.1%	0.4%	0.3%	0.8%	3.2%	0.3%	0.0%	0.5%
Not Identified	Group Total	N	52	28	268	61	507	347	131	402	15	1,474
or Out-of-Service		% of Location	4.0%	4.6%	4.5%	4.6%	8.6%	7.8%	13.4%	8.0%	2.7%	6.9%
TOTAL					5,906	1,324	5,885	4,468	974	5,035	563	21,463

Preliminary Enrollment Report Summer 2003

						Location					
Department		CYP	EVC	NRG	PIN	RGC	RVS	EXT	TEL	SIT	Total
Accounting	Sections (N)	1	2	12	2	12	4		5		38
	Sections (%)	2.6%	5.3%	31.6%	5.3%	31.6%	10.5%		13.2%		100.0%
	Enrollment (N)	18	35	233	31	228	56		130		731
	Enrollment (%)	2.5%	4.8%	31.9%	4.2%	31.2%	7.7%		17.8%		100.0%
	Contact hours (N)	864	2,752	14,272	1,984	14,464	2,960		6,400		43,696
	Contact hours (%)	2.0%	6.3%	32.7%	4.5%	33.1%	6.8%		14.6%		100.0%
Air Conditioning	Sections (N)						13				13
	Sections (%)						100.0%				100.0%
	Enrollment (N)			-			53				53
	Enrollment (%)						100.0%				100.0%
	Contact hours (N)						5,216				5,216
	Contact hours (%)						100.0%				100.0%
Allied Health Science	Sections (N)	1		2			6	2	3	2	16
	Sections (%)	6.3%		12.5%			37.5%	12.5%	18.8%	12.5%	100.0%
	Enrollment (N)	31		52			177	22	109	16	407
	Enrollment (%)	7.6%		12.8%			43.5%	5.4%	26.8%	3.9%	100.0%
	Contact hours (N)	992		2,112			7,552	880	3,488	656	15,680
	Contact hours (%)	6.3%		13.5%			48.2%	5.6%	22.2%	4.2%	100.0%
Anthropology	Sections (N)			2		2	1		1	2	8
	Sections (%)			25.0%		25.0%	12.5%		12.5%	25.0%	100.0%
	Enrollment (N)			41		62	16		48	20	187
	Enrollment (%)			21.9%		33.2%	8.6%		25.7%	10.7%	100.0%
	Contact hours (N)			1,968		2,976	768		2,304	960	8,976
	Contact hours (%)			21.9%		33.2%	8.6%		25.7%	10.7%	100.0%
Art	Sections (N)	1		11	6	16	1		4	1	40
	Sections (%)	2.5%		27.5%	15.0%	40.0%	2.5%		10.0%	2.5%	100.0%
	Enrollment (N)	12		99	52	134	35		210	12	554
	Enrollment (%)	2.2%		17.9%	9.4%	24.2%	6.3%		37.9%	2.2%	100.0%
	Contact hours (N)	1,152		8,592	4,880	11,328	1,680		10,704	1,152	39,488
	Contact hours (%)	2.9%		21.8%	12.4%	28.7%	4.3%		27.1%	2.9%	100.0%

Preliminary Enrollment Report Summer 2003

						Location					
Department		CYP	EVC	NRG	PIN	RGC	RVS	EXT	TEL	SIT	Total
Astronomy	Sections (N)			2		2	1				5
•	Sections (%)			40.0%		40.0%	20.0%				100.0%
	Enrollment (N)			58		59	24				141
	Enrollment (%)			41.1%		41.8%	17.0%				100.0%
	Contact hours (N)			2,784		2,832	1,152				6,768
	Contact hours (%)			41.1%		41.8%	17.0%				100.0%
Automotive Technology	Sections (N)						11				11
	Sections (%)						100.0%				100.0%
	Enrollment (N)						116	-			116
	Enrollment (%)						100.0%				100.0%
	Contact hours (N)						12,576				12,576
Biology	Contact hours (%)						100.0%				100.0%
	Sections (N)	6	1	3	5	12	15		10	3	55
	Sections (%)	10.9%	1.8%	5.5%	9.1%	21.8%	27.3%	-	18.2%	5.5%	100.0%
	Enrollment (N)	131	19	68	111	236	347	-	450	61	1,423
	Enrollment (%)	9.2%	1.3%	4.8%	7.8%	16.6%	24.4%	-	31.6%	4.3%	100.0%
	Contact hours (N)	12,576	1,824	6,528	10,656	23,040	30,672	-	22,560	5,856	113,712
	Contact hours (%)	11.1%	1.6%	5.7%	9.4%	20.3%	27.0%	-	19.8%	5.1%	100.0%
Biotechnology	Sections (N)	-	2	-		1					3
	Sections (%)		66.7%			33.3%		-			100.0%
	Enrollment (N)		16			7					23
	Enrollment (%)		69.6%			30.4%					100.0%
	Contact hours (N)		1,600			2,352					3,952
	Contact hours (%)		40.5%			59.5%					100.0%
Building Construction Technology	Sections (N)						20			2	22
canang concacation realisately	Sections (%)						90.9%			9.1%	100.0%
	Enrollment (N)						79			24	103
	Enrollment (%)						76.7%			23.3%	100.0%
	Contact hours (N)		-				6,752			2,304	9,056
	Contact hours (%)						74.6%			25.4%	100.0%

Preliminary Enrollment Report Summer 2003

		Location CYP EVC NRG PIN RGC RVS EXT TEL SIT									
Department		CYP	EVC	NRG	PIN	RGC	RVS	EXT	TEL	SIT	Total
Chemistry	Sections (N)	4	1	12	3	18	9				47
·	Sections (%)	8.5%	2.1%	25.5%	6.4%	38.3%	19.1%				100.0%
	Enrollment (N)	66	17	190	51	269	161				754
	Enrollment (%)	8.8%	2.3%	25.2%	6.8%	35.7%	21.4%				100.0%
	Contact hours (N)	6,336	1,632	18,240	4,896	25,824	15,456				72,384
	Contact hours (%)	8.8%	2.3%	25.2%	6.8%	35.7%	21.4%				100.0%
Child Care & Development	Sections (N)		3						5	5	13
	Sections (%)		23.1%						38.5%	38.5%	100.0%
	Enrollment (N)		42						29	81	152
	Enrollment (%)		27.6%						19.1%	53.3%	100.0%
	Contact hours (N)		4,704						1,856	7,920	14,480
	Contact hours (%)		32.5%						12.8%	54.7%	100.0%
Commercial Music	Sections (N)			8					1		9
	Sections (%)			88.9%					11.1%		100.0%
	Enrollment (N)			107					1		108
	Enrollment (%)			99.1%					0.9%		100.0%
	Contact hours (N)			8,512					48		8,560
	Contact hours (%)			99.4%					0.6%		100.0%
Computer Information Systems	Sections (N)	1		9	1	10	1		6		28
	Sections (%)	3.6%		32.1%	3.6%	35.7%	3.6%		21.4%		100.0%
	Enrollment (N)	9		124	16	143	15		96		403
	Enrollment (%)	2.2%		30.8%	4.0%	35.5%	3.7%		23.8%		100.0%
	Contact hours (N)	576		8,768	1,024	9,408	960		6,816		27,552
	Contact hours (%)	2.1%		31.8%	3.7%	34.1%	3.5%		24.7%		100.0%
Computer Science	Sections (N)	2		11	1	13	2		7	1	37
	Sections (%)	5.4%		29.7%	2.7%	35.1%	5.4%		18.9%	2.7%	100.0%
	Enrollment (N)	36		192	11	224	34		181	13	691
	Enrollment (%)	5.2%		27.8%	1.6%	32.4%	4.9%		26.2%	1.9%	100.0%
	Contact hours (N)	2,304		12,288	704	15,328	2,176		11,584	832	45,216
	Contact hours (%)	5.1%		27.2%	1.6%	33.9%	4.8%		25.6%	1.8%	100.0%

Preliminary Enrollment Report Summer 2003

		Location CYP									
Department		CYP	EVC	NRG	PIN	RGC	RVS	EXT	TEL	SIT	Total
Creative Writing	Sections (N)					1			3		4
-	Sections (%)					25.0%			75.0%		100.0%
	Enrollment (N)					14			42		56
	Enrollment (%)					25.0%			75.0%		100.0%
	Contact hours (N)					672			2,016		2,688
	Contact hours (%)					25.0%			75.0%		100.0%
Criminal Justice	Sections (N)	2	7						4		13
	Sections (%)	15.4%	53.8%						30.8%		100.0%
	Enrollment (N)	31	116						73		220
	Enrollment (%)	14.1%	52.7%						33.2%		100.0%
	Contact hours (N)	1,488	7,584						3,504		12,576
	Contact hours (%)	11.8%	60.3%						27.9%		100.0%
Culinary Arts	Sections (N)		3								3
	Sections (%)		100.0%								100.0%
	Enrollment (N)		24								24
	Enrollment (%)		100.0%								100.0%
	Contact hours (N)		2,128								2,128
	Contact hours (%)		100.0%								100.0%
Dance	Sections (N)					6					6
	Sections (%)					100.0%					100.0%
	Enrollment (N)					54					54
	Enrollment (%)					100.0%					100.0%
	Contact hours (N)					2,768					2,768
	Contact hours (%)					100.0%					100.0%
Developmental Reading	Sections (N)	3	4	8	2	2	8		4		31
	Sections (%)	9.7%	12.9%	25.8%	6.5%	6.5%	25.8%		12.9%		100.0%
	Enrollment (N)	11	40	68	10	6	70		21		226
	Enrollment (%)	4.9%	17.7%	30.1%	4.4%	2.7%	31.0%		9.3%		100.0%
	Contact hours (N)	560	2,416	3,696	480	288	3,456		1,008		11,904
	Contact hours (%)	4.7%	20.3%	31.0%	4.0%	2.4%	29.0%		8.5%		100.0%

Preliminary Enrollment Report Summer 2003

		Location CYP EVC NRG PIN RGC RVS EXT TEL SIT									
Department		CYP	EVC	NRG	PIN	RGC	RVS	EXT	TEL	SIT	Total
Developmental Writing	Sections (N)	1	6	6	1	1	6		1		22
	Sections (%)	4.5%	27.3%	27.3%	4.5%	4.5%	27.3%		4.5%		100.0%
	Enrollment (N)	0	39	70	0	0	54		9		172
	Enrollment (%)	0.0%	22.7%	40.7%	0.0%	0.0%	31.4%		5.2%		100.0%
	Contact hours (N)	0	2,256	3,776	0	0	2,896		432		9,360
	Contact hours (%)	0.0%	24.1%	40.3%	0.0%	0.0%	30.9%		4.6%		100.0%
Diagnostic Medical Imaging Radiology	Sections (N)						5				5
	Sections (%)						100.0%				100.0%
	Enrollment (N)						140				140
	Enrollment (%)						100.0%				100.0%
	Contact hours (N)						17,040				17,040
	Contact hours (%)	_					100.0%				100.0%
Diagnostic Medical Sonography	Sections (N)						5				5
	Sections (%)						100.0%				100.0%
	Enrollment (N)						66				66
	Enrollment (%)						100.0%				100.0%
	Contact hours (N)						8,096				8,096
	Contact hours (%)						100.0%				100.0%
Drama	Sections (N)					2					2
	Sections (%)					100.0%					100.0%
	Enrollment (N)					40					40
	Enrollment (%)					100.0%					100.0%
	Contact hours (N)	_				2,560					2,560
	Contact hours (%)					100.0%					100.0%
Economics	Sections (N)	2		13	3	6	5	6	6	7	48
	Sections (%)	4.2%		27.1%	6.3%	12.5%	10.4%	12.5%	12.5%	14.6%	100.0%
	Enrollment (N)	69		363	87	208	145	127	236	140	1,375
	Enrollment (%)	5.0%		26.4%	6.3%	15.1%	10.5%	9.2%	17.2%	10.2%	100.0%
	Contact hours (N)	3,312		17,424	4,176	9,984	6,960	6,096	11,328	6,720	66,000
	Contact hours (%)	5.0%		26.4%	6.3%	15.1%	10.5%	9.2%	17.2%	10.2%	100.0%

Preliminary Enrollment Report Summer 2003

		Location CYP EVC NRG PIN RGC RVS EXT TEL SIT									
Department		CYP	EVC	NRG	PIN	RGC	RVS	EXT	TEL	SIT	Total
Electronics	Sections (N)			9			8				17
	Sections (%)			52.9%			47.1%				100.0%
	Enrollment (N)			76			73				149
	Enrollment (%)			51.0%			49.0%				100.0%
	Contact hours (N)			7,296			6,576				13,872
	Contact hours (%)			52.6%			47.4%				100.0%
Emergency Medical Service Technology	Sections (N)	2					10				12
	Sections (%)	16.7%					83.3%				100.0%
	Enrollment (N)	24					123				147
	Enrollment (%)	16.3%					83.7%				100.0%
	Contact hours (N)	2,496					12,240				14,736
	Contact hours (%)	16.9%					83.1%				100.0%
Engineering Design Graphics	Sections (N)			15							15
	Sections (%)			100.0%							100.0%
	Enrollment (N)			160							160
	Enrollment (%)			100.0%							100.0%
	Contact hours (N)			15,360							15,360
	Contact hours (%)			100.0%							100.0%
English	Sections (N)	6		24	7	28	19	11	20	1	116
	Sections (%)	5.2%		20.7%	6.0%	24.1%	16.4%	9.5%	17.2%	0.9%	100.0%
	Enrollment (N)	149		603	168	673	454	234	591	17	2,889
	Enrollment (%)	5.2%		20.9%	5.8%	23.3%	15.7%	8.1%	20.5%	0.6%	100.0%
	Contact hours (N)	7,152		28,944	8,064	32,304	21,792	11,232	28,368	816	138,672
	Contact hours (%)	5.2%		20.9%	5.8%	23.3%	15.7%	8.1%	20.5%	0.6%	100.0%
English as a Second Language	Sections (N)	3		7		6	2				18
	Sections (%)	16.7%		38.9%		33.3%	11.1%				100.0%
	Enrollment (N)	26		89		81	35				231
	Enrollment (%)	11.3%		38.5%		35.1%	15.2%				100.0%
	Contact hours (N)	1,664		5,696		5,184	2,240				14,784
	Contact hours (%)	11.3%		38.5%		35.1%	15.2%				100.0%

Preliminary Enrollment Report Summer 2003

		CYP EVC NRG PIN RGC RVS EXT TEL SIT									
Department		CYP	EVC	NRG	PIN	RGC	RVS	EXT	TEL	SIT	Total
Financial Management	Sections (N)								10		10
-	Sections (%)								100.0%		100.0%
	Enrollment (N)								103		103
	Enrollment (%)								100.0%		100.0%
	Contact hours (N)								4,944		4,944
	Contact hours (%)								100.0%		100.0%
Fire Protection	Sections (N)		1							1	2
	Sections (%)		50.0%							50.0%	100.0%
	Enrollment (N)		20							17	37
	Enrollment (%)		54.1%							45.9%	100.0%
	Contact hours (N)		960							816	1,776
	Contact hours (%)		54.1%							45.9%	100.0%
Foreign Language	Sections (N)	4	2	22	4	26	23				81
	Sections (%)	4.9%	2.5%	27.2%	4.9%	32.1%	28.4%				100.0%
	Enrollment (N)	108	47	484	103	651	562				1,955
	Enrollment (%)	5.5%	2.4%	24.8%	5.3%	33.3%	28.7%				100.0%
	Contact hours (N)	8,640	2,256	29,760	6,608	40,656	35,936				123,856
	Contact hours (%)	7.0%	1.8%	24.0%	5.3%	32.8%	29.0%				100.0%
Geography	Sections (N)			4		2			4		10
	Sections (%)			40.0%		20.0%			40.0%		100.0%
	Enrollment (N)			79		44			147		270
	Enrollment (%)			29.3%		16.3%			54.4%		100.0%
	Contact hours (N)			4,272		2,112			7,056		13,440
	Contact hours (%)			31.8%		15.7%			52.5%		100.0%
Geology	Sections (N)			3		5	1		1		10
	Sections (%)			30.0%		50.0%	10.0%		10.0%		100.0%
	Enrollment (N)			67		104	23		44		238
	Enrollment (%)			28.2%		43.7%	9.7%		18.5%		100.0%
	Contact hours (N)			4,272		7,728	1,104		2,112		15,216
	Contact hours (%)			28.1%		50.8%	7.3%		13.9%		100.0%

Preliminary Enrollment Report Summer 2003

						Location					
Department		CYP	EVC	NRG	PIN	RGC	RVS	EXT	TEL	SIT	Total
Government	Sections (N)	4	3	28	7	32	28	13	31	7	153
	Sections (%)	2.6%	2.0%	18.3%	4.6%	20.9%	18.3%	8.5%	20.3%	4.6%	100.0%
	Enrollment (N)	129	68	887	218	925	741	330	1,492	153	4,943
	Enrollment (%)	2.6%	1.4%	17.9%	4.4%	18.7%	15.0%	6.7%	30.2%	3.1%	100.0%
	Contact hours (N)	6,192	3,264	42,576	10,464	44,400	35,568	15,840	71,616	7,344	237,264
	Contact hours (%)	2.6%	1.4%	17.9%	4.4%	18.7%	15.0%	6.7%	30.2%	3.1%	100.0%
History	Sections (N)	6		25	8	31	20	12	31	3	136
	Sections (%)	4.4%		18.4%	5.9%	22.8%	14.7%	8.8%	22.8%	2.2%	100.0%
	Enrollment (N)	195		788	257	990	554	297	1,411	79	4,571
	Enrollment (%)	4.3%		17.2%	5.6%	21.7%	12.1%	6.5%	30.9%	1.7%	100.0%
	Contact hours (N)	9,360		37,824	12,336	47,520	26,592	14,256	67,728	3,792	219,408
	Contact hours (%)	4.3%		17.2%	5.6%	21.7%	12.1%	6.5%	30.9%	1.7%	100.0%
Hospitality Management	Sections (N)		2								2
	Sections (%)		100.0%								100.0%
	Enrollment (N)		11								11
	Enrollment (%)		100.0%								100.0%
	Contact hours (N)		1,328								1,328
	Contact hours (%)		100.0%						-		100.0%
Human Development	Sections (N)			2			2				4
	Sections (%)			50.0%			50.0%				100.0%
	Enrollment (N)			34			35				69
	Enrollment (%)			49.3%			50.7%				100.0%
	Contact hours (N)			816			1,272				2,088
	Contact hours (%)			39.1%			60.9%		_		100.0%
Human Services	Sections (N)			-		14			2		16
	Sections (%)					87.5%			12.5%		100.0%
	Enrollment (N)					249			7		256
	Enrollment (%)					97.3%			2.7%		100.0%
	Contact hours (N)					19,504			336		19,840
	Contact hours (%)					98.3%			1.7%		100.0%

Preliminary Enrollment Report Summer 2003

		Location CYP EVC NRG PIN RGC RVS EXT TEL SIT									
Department		CYP	EVC	NRG	PIN	RGC	RVS	EXT	TEL	SIT	Total
Humanities	Sections (N)					1			2		3
	Sections (%)					33.3%			66.7%		100.0%
	Enrollment (N)					34			74		108
	Enrollment (%)					31.5%			68.5%		100.0%
	Contact hours (N)					1,632			3,552		5,184
	Contact hours (%)					31.5%			68.5%		100.0%
International Business	Sections (N)									1	1
	Sections (%)									100.0%	100.0%
	Enrollment (N)									6	6
	Enrollment (%)									100.0%	100.0%
	Contact hours (N)									288	288
	Contact hours (%)									100.0%	100.0%
velry	Sections (N)						12				12
	Sections (%)						100.0%				100.0%
	Enrollment (N)						30				30
	Enrollment (%)						100.0%				100.0%
	Contact hours (N)						2,880				2,880
	Contact hours (%)						100.0%				100.0%
Journalism	Sections (N)			1		2			1		4
	Sections (%)			25.0%		50.0%			25.0%		100.0%
	Enrollment (N)			8		27			25		60
	Enrollment (%)			13.3%		45.0%			41.7%		100.0%
	Contact hours (N)			384		1,296			1,200		2,880
	Contact hours (%)			13.3%		45.0%			41.7%		100.0%
Kinesiology	Sections (N)			18		4	6		10	1	39
	Sections (%)			46.2%		10.3%	15.4%		25.6%	2.6%	100.0%
	Enrollment (N)			324		81	135		179	20	739
	Enrollment (%)			43.8%		11.0%	18.3%		24.2%	2.7%	100.0%
	Contact hours (N)			15,552		3,888	6,480		8,592	960	35,472
	Contact hours (%)			43.8%		11.0%	18.3%		24.2%	2.7%	100.0%

Preliminary Enrollment Report Summer 2003

		Location CYP EVC NRG PIN RGC RVS EXT TEL SIT									
Department		CYP	EVC	NRG	PIN	RGC	RVS	EXT	TEL	SIT	Total
Land Surveying Technology	Sections (N)			1							1
, ,	Sections (%)			100.0%							100.0%
	Enrollment (N)			8							8
	Enrollment (%)	_		100.0%							100.0%
	Contact hours (N)			384							384
	Contact hours (%)			100.0%							100.0%
Legal Assistant	Sections (N)					6					6
	Sections (%)					100.0%					100.0%
	Enrollment (N)					130					130
	Enrollment (%)					100.0%					100.0%
	Contact hours (N)					6,240					6,240
	Contact hours (%)					100.0%					100.0%
Management	Sections (N)			3		2	2		14	1	22
	Sections (%)			13.6%		9.1%	9.1%		63.6%	4.5%	100.0%
	Enrollment (N)			45		37	24		275	1	382
	Enrollment (%)			11.8%		9.7%	6.3%		72.0%	0.3%	100.0%
	Contact hours (N)			2,160		1,776	1,152		13,200	288	18,576
	Contact hours (%)			11.6%		9.6%	6.2%		71.1%	1.6%	100.0%
Marketing	Sections (N)								15		15
	Sections (%)								100.0%		100.0%
	Enrollment (N)								162		162
	Enrollment (%)								100.0%		100.0%
	Contact hours (N)								7,776		7,776
	Contact hours (%)								100.0%		100.0%
Mathematics (Developmental)	Sections (N)	8	10	29	7	14	23	4	3		98
	Sections (%)	8.2%	10.2%	29.6%	7.1%	14.3%	23.5%	4.1%	3.1%		100.0%
	Enrollment (N)	144	133	580	125	272	433	61	100		1,848
	Enrollment (%)	7.8%	7.2%	31.4%	6.8%	14.7%	23.4%	3.3%	5.4%		100.0%
	Contact hours (N)	9,120	8,512	36,608	7,904	16,160	27,152	3,904	6,400		115,760
	Contact hours (%)	7.9%	7.4%	31.6%	6.8%	14.0%	23.5%	3.4%	5.5%		100.0%

Preliminary Enrollment Report Summer 2003

		Location CYP EVC NRG PIN RGC RVS EXT TEL SIT 5 1 30 9 34 15 2 1 .									
Department		CYP	EVC	NRG	PIN	RGC	RVS	EXT	TEL	SIT	Total
Mathematics	Sections (N)	5	1	30	9	34	15	2	1		97
	Sections (%)	5.2%	1.0%	30.9%	9.3%	35.1%	15.5%	2.1%	1.0%		100.0%
	Enrollment (N)	107	17	827	192	962	382	50	41		2,578
	Enrollment (%)	4.2%	0.7%	32.1%	7.4%	37.3%	14.8%	1.9%	1.6%		100.0%
	Contact hours (N)	5,136	816	43,584	9,648	53,008	20,192	2,400	1,968		136,752
	Contact hours (%)	3.8%	0.6%	31.9%	7.1%	38.8%	14.8%	1.8%	1.4%		100.0%
Medical Coding	Sections (N)						1			1	2
	Sections (%)						50.0%			50.0%	100.0%
	Enrollment (N)						2			10	12
	Enrollment (%)						16.7%			83.3%	100.0%
	Contact hours (N)						448			480	928
	Contact hours (%)						48.3%			51.7%	100.0%
Medical Lab Technology	Sections (N)	1					3				4
	Sections (%)	25.0%					75.0%				100.0%
	Enrollment (N)	8					30				38
	Enrollment (%)	21.1%					78.9%				100.0%
	Contact hours (N)	640					3,456				4,096
	Contact hours (%)	15.6%					84.4%				100.0%
Meeting and Events Planning	Sections (N)		1						1		2
	Sections (%)		50.0%						50.0%		100.0%
	Enrollment (N)		6						12		18
	Enrollment (%)		33.3%						66.7%		100.0%
	Contact hours (N)		288						576		864
	Contact hours (%)		33.3%						66.7%		100.0%
Music	Sections (N)			27		1					28
	Sections (%)			96.4%		3.6%					100.0%
	Enrollment (N)			250		17					267
	Enrollment (%)			93.6%		6.4%					100.0%
	Contact hours (N)			9,192		816					10,008
	Contact hours (%)			91.8%		8.2%					100.0%

Preliminary Enrollment Report Summer 2003

		Location CYP EVC NRG PIN RGC RVS EXT TEL SIT 3 .									
Department		CYP	EVC	NRG	PIN	RGC	RVS	EXT	TEL	SIT	Total
Nursing	Sections (N)	3					13	2	4		22
	Sections (%)	13.6%					59.1%	9.1%	18.2%		100.0%
	Enrollment (N)	40					158	19	51		268
	Enrollment (%)	14.9%	-		-		59.0%	7.1%	19.0%		100.0%
	Contact hours (N)	2,560	-		-		12,976	1,952	2,720		20,208
	Contact hours (%)	12.7%	-		-		64.2%	9.7%	13.5%		100.0%
Occupational Therapy Assistant	Sections (N)						5				5
	Sections (%)		-		-		100.0%				100.0%
	Enrollment (N)				-		27				27
	Enrollment (%)						100.0%				100.0%
	Contact hours (N)						2,976				2,976
	Contact hours (%)	_					100.0%				100.0%
Office Administration	Sections (N)		1				8				9
	Sections (%)		11.1%				88.9%				100.0%
	Enrollment (N)		14				67				81
	Enrollment (%)		17.3%				82.7%				100.0%
	Contact hours (N)		1,120				4,016				5,136
	Contact hours (%)		21.8%				78.2%				100.0%
Pharmacy Technology	Sections (N)								1	4	5
	Sections (%)								20.0%	80.0%	100.0%
	Enrollment (N)				-				10	40	50
	Enrollment (%)								20.0%	80.0%	100.0%
	Contact hours (N)	_							480	4,224	4,704
	Contact hours (%)								10.2%	89.8%	100.0%
Philosophy	Sections (N)	1		5	1	6	2	1	4		20
	Sections (%)	5.0%		25.0%	5.0%	30.0%	10.0%	5.0%	20.0%		100.0%
	Enrollment (N)	35		157	36	185	64	16	140		633
	Enrollment (%)	5.5%		24.8%	5.7%	29.2%	10.1%	2.5%	22.1%		100.0%
	Contact hours (N)	1,680		7,536	1,728	8,880	3,072	768	6,720		30,384
	Contact hours (%)	5.5%	_	24.8%	5.7%	29.2%	10.1%	2.5%	22.1%		100.0%

Preliminary Enrollment Report Summer 2003

						Location					
Department		CYP	EVC	NRG	PIN	RGC	RVS	EXT	TEL	SIT	Total
Photography	Sections (N)			12	4					2	18
	Sections (%)			66.7%	22.2%					11.1%	100.0%
	Enrollment (N)			118	40					23	181
	Enrollment (%)			65.2%	22.1%					12.7%	100.0%
	Contact hours (N)			14,240	3,840					2,368	20,448
	Contact hours (%)			69.6%	18.8%					11.6%	100.0%
Physical Fitness Technology	Sections (N)						2				2
	Sections (%)						100.0%				100.0%
	Enrollment (N)						10				10
	Enrollment (%)						100.0%				100.0%
	Contact hours (N)						1,680				1,680
	Contact hours (%)						100.0%				100.0%
Physical Science	Sections (N)					1			1		2
	Sections (%)					50.0%			50.0%		100.0%
	Enrollment (N)					11			25		36
	Enrollment (%)					30.6%			69.4%		100.0%
	Contact hours (N)					528			1,200		1,728
	Contact hours (%)					30.6%			69.4%		100.0%
Physical Therapist Assistant	Sections (N)						7				7
	Sections (%)						100.0%				100.0%
	Enrollment (N)						46				46
	Enrollment (%)						100.0%				100.0%
	Contact hours (N)						6,672				6,672
	Contact hours (%)						100.0%				100.0%
Physics	Sections (N)			11		23	4				38
	Sections (%)			28.9%		60.5%	10.5%				100.0%
	Enrollment (N)			238		516	89				843
	Enrollment (%)			28.2%		61.2%	10.6%				100.0%
	Contact hours (N)			22,848		49,536	8,544				80,928
	Contact hours (%)			28.2%		61.2%	10.6%				100.0%

Preliminary Enrollment Report Summer 2003

						Location					1
Department		CYP	EVC	NRG	PIN	RGC	RVS	EXT	TEL	SIT	Total
Printing	Sections (N)			5					2		7
	Sections (%)			71.4%					28.6%		100.0%
	Enrollment (N)			30				-	22		52
	Enrollment (%)			57.7%					42.3%		100.0%
	Contact hours (N)			3,120					2,304		5,424
	Contact hours (%)			57.5%					42.5%		100.0%
Psychology	Sections (N)	1	1	7		7	4	5	7		32
	Sections (%)	3.1%	3.1%	21.9%		21.9%	12.5%	15.6%	21.9%		100.0%
	Enrollment (N)	35	22	226		225	130	81	284		1,003
	Enrollment (%)	3.5%	2.2%	22.5%		22.4%	13.0%	8.1%	28.3%		100.0%
	Contact hours (N)	1,680	1,056	10,848		10,800	6,240	3,888	13,632		48,144
	Contact hours (%)	3.5%	2.2%	22.5%		22.4%	13.0%	8.1%	28.3%		100.0%
Radio-TV-Film	Sections (N)			5							5
	Sections (%)			100.0%				-			100.0%
	Enrollment (N)			59							59
	Enrollment (%)			100.0%							100.0%
	Contact hours (N)			3,760				-			3,760
	Contact hours (%)			100.0%				-			100.0%
Real Estate	Sections (N)								15	5	20
	Sections (%)								75.0%	25.0%	100.0%
	Enrollment (N)							-	130	26	156
	Enrollment (%)								83.3%	16.7%	100.0%
	Contact hours (N)							-	6,928	832	7,760
	Contact hours (%)								89.3%	10.7%	100.0%
Religion	Sections (N)					1			1		2
	Sections (%)					50.0%		-	50.0%		100.0%
	Enrollment (N)					20			31		51
	Enrollment (%)					39.2%			60.8%		100.0%
	Contact hours (N)					960	-		1,488		2,448
	Contact hours (%)					39.2%			60.8%		100.0%

Preliminary Enrollment Report Summer 2003

		Location						l			
Department		CYP	EVC	NRG	PIN	RGC	RVS	EXT	TEL	SIT	Total
Sociology	Sections (N)	1		4		5	1		7		18
-	Sections (%)	5.6%		22.2%		27.8%	5.6%		38.9%		100.0%
	Enrollment (N)	23		117		90	22		188		440
	Enrollment (%)	5.2%		26.6%		20.5%	5.0%		42.7%		100.0%
	Contact hours (N)	1,104		5,616		4,320	1,056		9,024		21,120
	Contact hours (%)	5.2%		26.6%		20.5%	5.0%		42.7%		100.0%
Speech	Sections (N)	5	1	15	6	9	11	3	3		53
	Sections (%)	9.4%	1.9%	28.3%	11.3%	17.0%	20.8%	5.7%	5.7%		100.0%
	Enrollment (N)	112	14	355	120	219	233	68	84		1,205
	Enrollment (%)	9.3%	1.2%	29.5%	10.0%	18.2%	19.3%	5.6%	7.0%		100.0%
	Contact hours (N)	5,376	672	17,040	5,760	10,512	11,184	3,264	4,032		57,840
	Contact hours (%)	9.3%	1.2%	29.5%	10.0%	18.2%	19.3%	5.6%	7.0%		100.0%
Surgical Technology	Sections (N)			-			7		-		7
	Sections (%)						100.0%				100.0%
	Enrollment (N)						44				44
	Enrollment (%)						100.0%				100.0%
	Contact hours (N)						8,640				8,640
	Contact hours (%)						100.0%				100.0%
Technical Communications	Sections (N)	1		4					3		8
	Sections (%)	12.5%		50.0%					37.5%		100.0%
	Enrollment (N)	10		44					16		70
	Enrollment (%)	14.3%		62.9%					22.9%		100.0%
	Contact hours (N)	480		2,112					768		3,360
	Contact hours (%)	14.3%		62.9%					22.9%		100.0%
Travel & Tourism	Sections (N)		3						-		3
	Sections (%)		100.0%								100.0%
	Enrollment (N)		16								16
	Enrollment (%)		100.0%								100.0%
	Contact hours (N)		768								768
	Contact hours (%)		100.0%	.]							100.0%

Preliminary Enrollment Report Summer 2003

						Location					
Department		CYP E	EVC	NRG PIN	PIN	N RGC	RVS	EXT	TEL	SIT	Total
Visual Communication Design	Sections (N)		1	27					1		29
	Sections (%)		3.4%	93.1%					3.4%		100.0%
	Enrollment (N)		4	291					6		301
	Enrollment (%)		1.3%	96.7%					2.0%		100.0%
	Contact hours (N)		384	27,936					576		28,896
	Contact hours (%)		1.3%	96.7%					2.0%		100.0%
Vocational Nursing	Sections (N)					-	14				14
	Sections (%)						100.0%				100.0%
	Enrollment (N)						152				152
	Enrollment (%)						100.0%				100.0%
	Contact hours (N)						22,192				22,192
	Contact hours (%)						100.0%				100.0%
Welding	Sections (N)					-	44				44
	Sections (%)						100.0%				100.0%
	Enrollment (N)						121				121
	Enrollment (%)						100.0%				100.0%
	Contact hours (N)						11,616				11,616
	Contact hours (%)						100.0%				100.0%
Total	Sections (N)	75	56	442	77	364	410	61	255	50	1,790
	Sections (%)	4.2%	3.1%	24.7%	4.3%	20.3%	22.9%	3.4%	14.2%	2.8%	100.0%
	Enrollment (N)	1,559	720	8,609	1,628	8,227	6,387	1,305	7,285	759	36,479
	Enrollment (%)	4.3%	2.0%	23.6%	4.5%	22.6%	17.5%	3.6%	20.0%	2.1%	100.0%
	Contact hours (N)	93,440	48,320	508,696	95,152	493,584	432,312	64,480	359,344	48,608	2,143,936
	Contact hours (%)	4.4%	2.3%	23.7%	4.4%	23.0%	20.2%	3.0%	16.8%	2.3%	100.0%

Preliminary Enrollment Report Summer 2003

5. Enrollments and Contact Hours by Department (in Descending Order of Contact Hours)

	CC	OUNTS	Ī	PER	CENTS
Department	Enrollment	Contact hours		Enrollment	Contact hours
Government	4,943	237,264		13.6%	11.1%
History	4,571	219,408		12.5%	10.2%
English	2,889	138,672		7.9%	6.5%
Mathematics	2,578	136,752		7.1%	6.4%
Foreign Language	1,955	123,856		5.4%	5.8%
Mathematics (Developmental)	1,848	115,760		5.1%	5.4%
Biology	1,423	113,712		3.9%	5.3%
Physics	843	80,928		2.3%	3.8%
Chemistry	754	72,384		2.1%	3.4%
Economics	1,375	66,000		3.8%	3.1%
Speech	1,205	57,840		3.3%	2.7%
Psychology	1,003	48,144		2.7%	2.2%
Computer Science	691	45,216		1.9%	2.1%
Accounting	731	43,696		2.0%	2.0%
Art	554	39,488		1.5%	1.8%
Kinesiology	739	35,472		2.0%	1.7%
Philosophy	633	30,384		1.7%	1.4%
Visual Communication Design	301	28,896		0.8%	1.3%
Computer Information Systems	403	27,552		1.1%	1.3%
Vocational Nursing	152	22,192		0.4%	1.0%
Sociology	440	21,120		1.2%	1.0%
Photography	181	20,448		0.5%	1.0%
Nursing	268	20,208		0.7%	0.9%
Human Services	256	19,840		0.7%	0.9%
Management	382	18,576		1.0%	0.9%
Diagnostic Medical Imaging Radiology	140	17,040		0.4%	0.8%
Allied Health Science	407	15,680		1.1%	0.7%
Engineering Design Graphics	160	15,360		0.4%	0.7%

Preliminary Enrollment Report Summer 2003


5. Enrollments and Contact Hours by Department (in Descending Order of Contact Hours)

	CC	OUNTS	Ī	PER	CENTS
Department	Enrollment	Contact hours		Enrollment	Contact hours
Geology	238	15,216		0.7%	0.7%
English as a Second Language	231	14,784		0.6%	0.7%
Emergency Medical Service Technology	147	14,736		0.4%	0.7%
Child Care & Development	152	14,480		0.4%	0.7%
Electronics	149	13,872		0.4%	0.6%
Geography	270	13,440		0.7%	0.6%
Automotive Technology	116	12,576		0.3%	0.6%
Criminal Justice	220	12,576		0.6%	0.6%
Developmental Reading	226	11,904		0.6%	0.6%
Welding	121	11,616		0.3%	0.5%
Music	267	10,008		0.7%	0.5%
Developmental Writing	172	9,360		0.5%	0.4%
Building Construction Technology	103	9,056		0.3%	0.4%
Anthropology	187	8,976		0.5%	0.4%
Surgical Technology	44	8,640		0.1%	0.4%
Commercial Music	108	8,560		0.3%	0.4%
Diagnostic Medical Sonography	66	8,096		0.2%	0.4%
Marketing	162	7,776		0.4%	0.4%
Real Estate	156	7,760		0.4%	0.4%
Astronomy	141	6,768		0.4%	0.3%
Physical Therapist Assistant	46	6,672		0.1%	0.3%
Legal Assistant	130	6,240		0.4%	0.3%
Printing	52	5,424		0.1%	0.3%
Air Conditioning	53	5,216		0.1%	0.2%
Humanities	108	5,184		0.3%	0.2%
Office Administration	81	5,136		0.2%	0.2%
Financial Management	103	4,944		0.3%	0.2%
Pharmacy Technology	50	4,704		0.1%	0.2%

Preliminary Enrollment Report Summer 2003

5. Enrollments and Contact Hours by Department (in Descending Order of Contact Hours)

	CC	UNTS	PER	CENTS
Department	Enrollment	Contact hours	Enrollment	Contact hours
Medical Lab Technology	38	4,096	0.1%	0.2%
Biotechnology	23	3,952	0.1%	0.2%
Radio-TV-Film	59	3,760	0.2%	0.2%
Technical Communications	70	3,360	0.2%	0.2%
Occupational Therapy Assistant	27	2,976	0.1%	0.1%
Jewelry	30	2,880	0.1%	0.1%
Journalism	60	2,880	0.2%	0.1%
Dance	54	2,768	0.1%	0.1%
Creative Writing	56	2,688	0.2%	0.1%
Drama	40	2,560	0.1%	0.1%
Religion	51	2,448	0.1%	0.1%
Culinary Arts	24	2,128	0.1%	0.1%
Human Development	69	2,088	0.2%	0.1%
Fire Protection	37	1,776	0.1%	0.1%
Physical Science	36	1,728	0.1%	0.1%
Physical Fitness Technology	10	1,680	0.0%	0.1%
Hospitality Management	11	1,328	0.0%	0.1%
Medical Coding	12	928	0.0%	0.0%
Meeting and Events Planning	18	864	0.0%	0.0%
Travel & Tourism	16	768	0.0%	0.0%
Land Surveying Technology	8	384	0.0%	0.0%
International Business	6	288	0.0%	0.0%
TOTAL	36,479	2,143,936	100.0%	100.0%



Preliminary Enrollment Report Summer 2003

6. Campus High Demand Report - Duplicated Students Turned Away by Location, Course, and Time

1 4!	0	Time	Students
Location	Course	Time	Turned Away
CYP	ARTS-1316	01:00PM	14
	BIO-1714	08:00AM	163
		02:00PM	7
		06:00PM	177
	BIO-1724	08:00AM	65
	BIOL-2420	08:00AM	92
		12:00PM	83
	CHEM-1405	10:00AM	15
	CHEM-1412	10:00AM	31
	COSC-1301	09:00AM	10
	ECON-2301	06:00PM	16
	EMSP-1160	N/A	21
	EMSP-1501	05:30PM	36
	ENGL-1301	12:20PM	36
		06:00PM	21
	ENGL-1302	06:00PM	11
	GOVT-2305	10:00AM	6
		06:00PM	13
	GOVT-2306	10:00AM	3
		06:00PM	11
	HIST-1301	10:00AM	22
		06:00PM	16
	HIST-1302	08:00AM	20
	HPRS-1206	05:30PM	4
	MATD-0330	08:35AM	10
		06:00PM	23
	MATD-0370	10:25AM	15
		06:00PM	14
	MATD-0390	06:00PM	5
	MATH-1314	06:00PM	4
	MATH-1351	12:00PM	3
	PSYC-2301	06:00PM	41
	RNSG-1105	08:00AM	37
	11100	08:30AM	9
	SPAN-1511	08:45AM	2
	OI AIN-1011	06:00PM	36
	SPAN-1512	08:45AM	4
	OF AIN-1012	06:00PM	22
	SPCH-1311		6
		10:00AM	
	SPCH-1315	06:00PM	·
	SPCH-1318	06:00PM	12

			Students
Location	Course	Time	Turned Away
EVC	ACNT-1403	05:30PM	9
	BIOL-1408	12:00PM	38
	CDEC-1417	06:00PM	8
	CDEC-2424	06:00PM	2
	CHEM-1405	02:00PM	6
	CRIJ-1306	06:00PM	1
	CRIJ-1307	06:00PM	1
	DEVR-1303	06:00PM	2
	DEVR-1313	06:00PM	1
	GOVT-2305	09:05AM	2
		10:40AM	1
	GOVT-2306	12:15PM	2
	MATD-0330	12:25PM	11
		06:00PM	21
	MATD-0370	09:00AM	21
		06:00PM	20
	PSYC-2301	12:00PM	18
	RSTO-1319	06:00PM	2
	SPAN-2311	12:25PM	7
	SPAN-2312	12:15PM	13
NRG	ACCT-2301	10:00AM	3
		05:30PM	4
		06:30PM	1
	ACCT-2302	05:30PM	5
	ACNT-2330	06:00PM	1
	ACNT-2376	06:00PM	1
	ARTC-1305	05:40PM	3
	ARTC-1317	09:00AM	2
	ARTC-1321	05:40PM	7
	ARTC-1345	09:00AM	2
	ARTC-2305	05:40PM	1
	ARTC-2347	05:40PM	2
	ARTS-1303	10:40AM	24
	ARTS-1311	09:00AM	10
	ARTS-1316	09:00AM	12
		01:00PM	16
		05:40PM	14
	ARTS-1317	01:00PM	5
		05:40PM	3
	ARTS-2316	01:00PM	5
	ARTS-2317	01:00PM	1
	1. 11 10 2017	5 OOI IVI	<u>'</u>

Preliminary Enrollment Report Summer 2003

6. Campus High Demand Report - Duplicated Students Turned Away by Location, Course, and Time

	•		Students
Location	Course	Time	Turned Away
NRG	ARTS-2323	05:40PM	5
	ARTS-2324	05:40PM	3
	BIOL-1406	08:00AM	48
		06:00PM	58
	BIOL-1407	02:00PM	47
	CETT-1405	06:00PM	2
	CETT-1445	09:00AM	1
	CHEM-1405	06:00PM	56
	CHEM-1411	08:00AM	4
		10:00AM	16
		02:00PM	27
		04:00PM	14
	CHEM-1412	12:00PM	43
	CHEM-2423	12:00PM	11
	COMM-1335	10:00AM	5
		06:00PM	21
	COSC-1315	09:00AM	1
	COSC-1320	09:00AM	3
		05:40PM	4
	DESL-0663	07:20PM	 1
	DESL-1373	07:40AM	5
	DESL-1473	10:20AM	6
	DEVR-1303	06:00PM	4
	DEVR-1313	11:35AM	- 1
	DEVW-1403	10:05AM	7
	DEVW-1403	10:00AM	4
	DE 4 44-14-19	12:00PM	5
		05:40PM	5
	DFTG-1409	09:00AM	2
	DF 1G-1409	06:00PM	5
	DFTG-1417	09:00AM	3
	ECON-2301	10:40AM	<u>3</u> 21
	ECON-2301		21 19
		02:10PM	
		06:00PM	15
	E0011 2222	08:00PM	32
	ECON-2302	06:00PM	16
	ENGL-1301	08:00AM	49
		09:05AM	5
		10:40AM	4
		12:15PM	34

			Students
Location	Course	Time	Turned Away
NRG	ENGL-1301	02:10PM	6
		06:00PM	149
		08:00PM	41
	ENGL-1302	09:05AM	14
		10:40AM	1
		12:15PM	10
		02:50PM	22
		06:00PM	36
		08:00PM	30
	ENGL-2311	09:00AM	3
		04:00PM	4
		06:00PM	3
	ENGL-2322	09:05AM	6
	ENGL-2342	10:40AM	7
	GEOL-1305	08:00AM	4
		09:05AM	4
	GEOL-1403	02:00PM	6
	GOG-2433	10:40AM	2
	GOVT-2305	09:00AM	11
		09:05AM	24
		10:40AM	23
		12:15PM	38
		02:10PM	22
		06:00PM	36
		08:00PM	22
	GOVT-2306	07:30AM	17
		09:05AM	38
		06:00PM	42
		08:00PM	4
	HIST-1301	07:30AM	8
		09:05AM	28
		10:40AM	7
		12:15PM	19
		02:10PM	12
		04:05PM	3
		06:00PM	40
		08:00PM	33
	HIST-1302	10:40AM	18
		12:15PM	7
		06:00PM	30

Preliminary Enrollment Report Summer 2003

			Students
Location	Course	Time	Turned Away
NRG	HPRS-1206	04:00PM	116
	HPRS-2300	05:40PM	109
	HUDE-0111	08:05AM	4
	IMED-1301	05:40PM	1
	IMED-1316	09:00AM	1
	IMED-1351	01:00PM	5
	ITSE-2309	06:50PM	6
	KINE-1114	01:00PM	7
	KINE-1118	12:00PM	2
	KINE-1127	06:00PM	9
	KINE-1128	05:10PM	3
	KINE-1138	05:10PM	2
	KINE-1145	06:00PM	9
		07:00PM	1
	KINE-2113	06:00PM	2
	MATD-0162	08:45AM	10
	MATD-0330	07:50AM	9
		08:00AM	16
		09:35AM	11
		10:05AM	18
		12:15PM	16
		02:55PM	15
		07:00PM	34
	MATD-0370	07:50AM	16
		08:20AM	1
		09:35AM	10
		10:30AM	9
		12:15PM	21
		01:10PM	2
		07:25PM	43
	MATD-0390	09:45AM	5
		11:00AM	2
		02:00PM	6
		05:50PM	37
		07:00PM	21
	MATH-1314	04:00PM	20
		04:05PM	1
		08:00PM	7
	MATH-1316	05:30PM	12
	MATH-1324	06:00PM	19
			. •

			Students
Location	Course	Time	Turned Away
NRG	MATH-1332	10:40AM	2
		06:00PM	44
		08:00PM	20
	MATH-1342	07:30AM	1
		12:15PM	7
		05:25PM	18
	MATH-2412	05:20PM	14
	MATH-2413	05:20PM	14
	MATH-2414	10:35AM	9
		07:20PM	31
	MUSC-1327	02:00PM	9
		06:00PM	8
	MUSC-1331	02:00PM	4
	MUSC-1333	06:00PM	1
	MUSC-2427	06:00PM	6
	MUSI-1301	09:05AM	15
		10:40AM	5
		12:15PM	12
		06:00PM	28
	MUSI-1306	10:40AM	17
		04:05PM	19
	MUSP-1150	03:30PM	3
	PHIL-1301	08:00AM	6
		10:00AM	33
		06:00PM	36
	PHIL-2306	12:15PM	16
		06:00PM	24
	PHTC-1302	07:00AM	5
	PHTC-1311	12:00PM	7
	PHTC-1441	09:00AM	3
		04:00PM	8
	PHTC-1449	09:00AM	3
		04:00PM	4
	PHTC-2343	08:00AM	6
	PHYS-1311	08:00PM	11
	PHYS-1401	08:00AM	70
		10:00AM	44
		04:00PM	26
	PHYS-1402	08:00AM	22
	PHYS-2425	10:00AM	11

Preliminary Enrollment Report Summer 2003

			Students
Location	Course	Time	Turned Away
NRG	PHYS-2425	06:00PM	14
	PHYS-2426	12:00PM	10
		02:00PM	9
		06:00PM	6
		08:00PM	2
	PSYC-2301	09:05AM	39
		12:15PM	8
		06:00PM	60
		08:00PM	54
	PSYC-2306	12:15PM	2
	PSYC-2314	06:00PM	49
	RTF-1733	12:00PM	4
	SOCI-1301	12:15PM	7
		06:00PM	6
	SPAN-1511	01:00PM	13
		01:25PM	14
		06:00PM	40
	SPAN-1512	01:00PM	19
		01:25PM	21
		06:00PM	5
	SPAN-2311	10:40AM	8
		12:05PM	26
		02:15PM	3
	SPAN-2312	07:30AM	1
		10:40AM	12
		02:05PM	16
		02:15PM	11
		08:00PM	10
	SPCH-1311	08:00AM	34
		09:05AM	51
		04:05PM	17
		06:00PM	116
		08:00PM	31
	SPCH-1315	10:30AM	9
		12:15PM	26
		06:00PM	67
PIN	ARTS-1311	09:05AM	14
	ARTS-1316	01:10PM	11
		05:50PM	11
	ARTS-1317	01:10PM	1

			Students
Location	Course	Time	Turned Away
PIN	ARTS-1317	05:50PM	3
	ARTS-2356	09:00AM	3
	BIO-1714	08:00AM	147
	BIO-1724	08:00AM	67
	BIOL-1408	12:15PM	7
	BIOL-1409	04:00PM	28
	CHEM-1405	10:00AM	10
	CHEM-1411	08:00AM	7
	CHEM-1412	12:00PM	10
	ECON-2301	12:15PM	16
	ENGL-1301	03:30PM	13
		06:00PM	13
	GOVT-2305	10:00AM	24
		12:15PM	4
	GOVT-2306	10:00AM	4
		12:15PM	6
	HIST-1301	10:00AM	20
	HIST-1302	10:00AM	8
	MATD-0330	10:50AM	14
	MATD-0370	09:00AM	9
		06:30PM	6
	MATD-0390	10:25AM	3
		06:00PM	6
	MATH-1332	06:00PM	18
	PHIL-1301	10:00AM	5
	PHTC-1311	05:00PM	1
	SPAN-1511	06:30PM	17
	SPAN-1512	04:00PM	14
	SPAN-2312	01:00PM	4
	SPCH-1311	06:30PM	10
	SPCH-1315	09:00AM	1
RGC	ACCT-2301	12:15PM	14
	ACCT-2302	05:30PM	4
	ANTH-2301	10:40AM	1
	ANTH-2351	12:15PM	7
	ARTS-1303	02:10PM	23
	ARTS-1312	09:05AM	18
	ARTS-1316	01:10PM	32
	ARTS-1317	01:10PM	12
	ARTS-2326	09:05AM	1

Preliminary Enrollment Report Summer 2003

	_		Students
Location	Course	Time	Turned Away
RGC	ARTS-2333	05:50PM	17
	ARTS-2334	05:50PM	1
	ARTS-2346	09:05AM	17
		01:00PM	18
		05:05PM	16
	ARTS-2347	09:05AM	6
		01:00PM	5
		05:50PM	5
	BCIS-1305	09:00AM	1
		01:00PM	4
	BIO-1714	07:40AM	125
	BIOL-1406	12:15PM	47
	BIOL-1408	06:00PM	9
	BIOL-2401	10:40AM	44
		06:00PM	102
	BIOL-2402	10:40AM	43
	BIOL-2420	02:15PM	3
		08:00PM	1
	BIOL-2421	08:00AM	49
	BUSG-2371	12:15PM	4
	CHEM-1405	10:00AM	13
	CHEM-1411	08:00AM	17
		10:40AM	130
		12:40PM	19
		06:00PM	27
	CHEM-1412	10:00AM	19
		10:40AM	71
		06:00PM	65
	CHEM-2423	06:00PM	39
	CHEM-2425	06:00PM	20
	COSC-1301	08:30AM	14
	.301	12:00PM	17
		01:00PM	3
		05:20PM	1
	COSC-2425	08:00PM	3
	DESL-1383	05:40PM	2
	DESL-1473	06:00PM	4
	DESL-1483	06:00PM	2
	DESL-1493	01:25PM	4
	DESL-1493 DNC-1631	02:00PM	10
	ו פסו -טאום	UZ.UUF IVI	10

			Students
Location	Course	Time	Turned Away
RGC	DNC-1641	11:00AM	10
	DNC-2641	06:00PM	1
	DRAM-1310	06:00PM	28
	DRAM-1351	02:10PM	9
	ECON-2301	09:05AM	73
		06:00PM	2
	ECON-2302	10:40AM	23
	ENGL-1301	10:40AM	8
		12:15PM	7
		02:10PM	7
		06:00PM	50
	ENGL-1302	12:15PM	2
		02:10PM	8
		06:00PM	4
	ENGL-2327	07:30AM	5
		12:15PM	51
	ENGL-2328	09:05AM	9
	ENGL-2342	10:40AM	11
		02:10PM	32
	FREN-1511	09:00AM	5
	FREN-1512	09:00AM	8
	GEOL-1305	12:00PM	28
	GEOL-1403	06:00PM	17
	GEOL-1445	02:00PM	3
	GOVT-2305	09:05AM	12
		10:40AM	16
		12:15PM	77
		02:10PM	31
		06:00PM	20
		08:00PM	8
	GOVT-2306	09:05AM	15
		10:40AM	37
		12:15PM	59
		02:10PM	33
		04:05PM	17
	HIST-1301	09:05AM	16
		10:40AM	8
		12:15PM	30
		02:10PM	20
		04:05PM	7

Preliminary Enrollment Report Summer 2003

			Students
Location	Course	Time	Turned Away
RGC	HIST-1301	06:00PM	42
	HIST-1302	09:05AM	27
		10:40AM	50
		12:15PM	66
		02:10PM	77
		04:05PM	37
		06:00PM	2
	HUMA-1301	06:00PM	46
	ITSC-1325	06:00PM	5
	ITSE-1345	08:00PM	1
	KINE-1145	10:40AM	4
	LGLA-1303	06:00PM	5
	MATD-0162	12:15PM	4
		04:15PM	13
	MATD-0330	10:05AM	15
		02:55PM	2
		04:05PM	10
	MATD-0370	12:40PM	13
		01:15PM	10
		06:00PM	14
	MATD-0390	07:55AM	4
		06:20PM	20
	MATH-1314	04:05PM	9
		06:00PM	9
	MATH-1332	08:45AM	11
		09:05AM	21
		05:40PM	18
	MATH-1342	09:05AM	5
		10:40AM	14
		12:15PM	16
		07:40PM	11
	MATH-1350	06:00PM	7
	MATH-1351	06:00PM	2
	MATH-1476	06:00PM	4
	MATH-2412	05:20PM	4
	MATH-2413	02:15PM	8
		06:00PM	15
	MATH-2414	09:05AM	24
		05:20PM	30
	PHIL-1301	09:05AM	16

			Students
Location	Course	Time	Turned Away
RGC	PHIL-1301	02:10PM	21
		08:00PM	11
	PHYS-1312	04:00PM	5
		08:00PM	5
	PHYS-1401	08:00AM	66
		10:00AM	45
		12:00PM	62
		02:00PM	33
		06:00PM	28
		08:00PM	18
	PHYS-1402	08:00AM	24
		10:00AM	19
		12:00PM	24
		02:00PM	32
		06:00PM	13
	PHYS-2425	08:00AM	7
		12:00PM	27
		04:00PM	11
	PHYS-2426	08:00AM	4
		10:00AM	23
		02:00PM	17
		06:00PM	42
		08:00PM	15
	PSYC-2301	12:15PM	17
		06:00PM	36
	PSYC-2306	06:00PM	7
	PSYC-2314	10:40AM	25
	PSYC-2317	06:00PM	31
	SLNG-1317	08:00AM	3
	SLNG-1404	09:00AM	20
		06:00PM	15
	SLNG-1444	06:00PM	1
	SLNG-1445	01:10PM	6
		06:00PM	16
1	SOC-2743	06:00PM	18
	SOCI-1301	12:15PM	11
	SPAN-1511	10:40AM	37
		06:00PM	46
	SPAN-1512	07:55AM	16
		10:40AM	52

Preliminary Enrollment Report Summer 2003

			Students
Location	Course	Time	Turned Away
RGC	SPAN-1512	01:30PM	15
		06:00PM	86
	SPAN-2311	07:30AM	27
		10:40AM	40
		01:50PM	24
		02:10PM	27
		04:00PM	67
		06:00PM	26
	SPAN-2312	10:40AM	54
		01:50PM	40
		02:10PM	79
		06:00PM	39
	SPCH-1311	10:40AM	4
		12:15PM	30
		02:10PM	19
	SPCH-1315	10:40AM	18
		12:15PM	9
		08:00PM	20
RVS	ARTS-1303	06:00PM	33
	AUMT-1405	08:00AM	2
		05:00PM	3
	AUMT-1445	08:00AM	7
		05:00PM	1
	AUMT-2417	05:00PM	4
	AUMT-2428	10:00AM	2
	BIO-1714	08:45AM	112
		12:00PM	225
		01:50PM	94
		02:10PM	194
		06:00PM	450
		08:00PM	16
	BIO-1724	10:00AM	85
	BIOL-1323	10:00AM	18
	BIOL-1408	08:45AM	18
	BIOL-2402	08:00AM	27
	BIOL-2420	08:00AM	111
		02:10PM	120
		06:00PM	154
	CHEM-1405	10:40AM	19
	CHEM-1411	10:40AM	27

Course Time Turned Away				Students
CHEM-1412 10:00AM 21 10:40AM 25 CHEM-2425 12:00PM 4 DESU-1393 06:00PM 4 DEVW-1403 02:15PM 1 DEVW-1413 12:15PM 5 DSAE-2337 08:30AM 2 ECON-2301 09:05AM 14 12:15PM 2 06:00PM 1 EMSP-1160 N/A 93 EMSP-1501 08:50AM 45 05:30PM 63 ENGL-1301 10:00AM 8 04:05PM 74 06:00PM 28 ENGL-1302 12:15PM 3 02:10PM 10 06:00PM 1 ENGL-2327 12:15PM 9 02:10PM 26 06:00PM 5 ENGL-2332 06:00PM 5 ENGL-2332 06:00PM 2 FREN-2312 10:40AM 2 GEOL-1305 12:00PM <th>Location</th> <th>Course</th> <th>Time</th> <th>Turned Away</th>	Location	Course	Time	Turned Away
10:40AM 25 CHEM-2425 12:00PM 4 DESL-1393 06:00PM 4 DEVW-1403 02:15PM 1 DEVW-1413 12:15PM 5 DSAE-2337 08:30AM 2 ECON-2301 09:05AM 14 12:15PM 2 06:00PM 1 EMSP-1160 N/A 93 EMSP-1501 08:50AM 45 05:30PM 63 ENGL-1301 10:00AM 8 04:05PM 74 06:00PM 28 ENGL-1302 12:15PM 3 02:10PM 10 06:00PM 1 ENGL-2327 12:15PM 9 CENGL-2332 06:00PM 5 ENGL-2332 06:00PM 2 FREN-2312 10:40AM 2 GEOL-1305 12:00PM 6 GOVT-2305 06:00PM 58 GOVT-2306 10:40AM 4 06:00PM 58 GOVT-2406 10:40AM 4 06:00PM 58 GOVT-2406 10:40AM 4 06:00PM 58 GOVT-2406 10:40AM 4 06:00PM 66 HART-1440 09:00AM 2 05:00PM 7	RVS	CHEM-1411	02:00PM	16
CHEM-2425 12:00PM 4 DESL-1393 06:00PM 4 DEVW-1403 02:15PM 1 DEVW-1413 12:15PM 5 DSAE-2337 08:30AM 2 ECON-2301 09:05AM 14 12:15PM 2 06:00PM 1 EMSP-1160 N/A 93 EMSP-1501 08:50AM 45 05:30PM 63 ENGL-1301 10:00AM 8 04:05PM 74 06:00PM 28 ENGL-1302 12:15PM 3 02:10PM 10 06:00PM 1 ENGL-2327 12:15PM 9 02:10PM 26 06:00PM 5 ENGL-2332 06:00PM 2 FREN-2312 10:40AM 2 GEOL-1305 12:00PM 6 GOVT-2305 06:00PM 58 GOVT-2306 10:40AM 4 06:00PM 36 <td></td> <td>CHEM-1412</td> <td>10:00AM</td> <td>21</td>		CHEM-1412	10:00AM	21
DESL-1393 06:00PM 4 DEVW-1403 02:15PM 1 DEVW-1413 12:15PM 5 DSAE-2337 08:30AM 2 ECON-2301 09:05AM 14			10:40AM	25
DEVW-1403 02:15PM 1 DEVW-1413 12:15PM 5 DSAE-2337 08:30AM 2 ECON-2301 09:05AM 14 12:15PM 2 06:00PM 06:00PM 1 EMSP-1160 N/A 93 EMSP-1501 08:50AM 45 05:30PM 63 ENGL-1301 10:00AM 8 04:05PM 74 06:00PM 28 ENGL-1302 12:15PM 3 02:10PM 10 06:00PM 1 ENGL-2327 12:15PM 9 02:10PM 26 06:00PM 5 ENGL-2332 06:00PM 5 ENGL-2332 06:00PM 2 FREN-2312 10:40AM 2 GEOL-1305 12:00PM 6 GOVT-2306 10:40AM 4 06:00PM 36 HART-1403 05:00PM 6 HART-1441 <td></td> <td>CHEM-2425</td> <td>12:00PM</td> <td>4</td>		CHEM-2425	12:00PM	4
DEVW-1413 12:15PM 5 DSAE-2337 08:30AM 2 ECON-2301 09:05AM 14 12:15PM 2 06:00PM 1 EMSP-1160 N/A 93 EMSP-1501 08:50AM 45 05:30PM 63 ENGL-1301 10:00AM 8 04:05PM 74 06:00PM 28 ENGL-1302 12:15PM 3 02:10PM 10 06:00PM 1 ENGL-2327 12:15PM 9 02:10PM 26 06:00PM 5 ENGL-332 06:00PM 5 ENGL-332 10:40AM 2 GEOL-1305 12:00PM 6 GOVT-2305 06:00PM 58 GOVT-2306 10:40AM 4 06:00PM 36 HART-1403 05:00PM 6 HART-1441 09:00AM 3 06:00PM 7 HART-1441 09:00AM 3 06:00PM 6 HART-1445 06:00PM 6 HART-1445 06:00PM 6 HART-1445 06:00PM 2		DESL-1393	06:00PM	4
DSAE-2337 08:30AM 2 ECON-2301 09:05AM 14 12:15PM 2 06:00PM 1 EMSP-1160 N/A 93 EMSP-1501 08:50AM 45 05:30PM 63 ENGL-1301 10:00AM 8 04:05PM 74 06:00PM 28 ENGL-1302 12:15PM 3 02:10PM 10 06:00PM 1 ENGL-2327 12:15PM 9 02:10PM 26 06:00PM 5 ENGL-2332 06:00PM 2 FREN-2312 10:40AM 2 GEOL-1305 12:00PM 6 GOVT-2305 06:00PM 58 GOVT-2306 10:40AM 4 06:00PM 36 HART-1403 05:00PM 6 HART-1407 09:00AM 2 05:00PM 7 HART-1445 06:00PM 6 <		DEVW-1403	02:15PM	1
ECON-2301 09:05AM 14 12:15PM 2 06:00PM 1 EMSP-1160 N/A 93 EMSP-1501 08:50AM 45 05:30PM 63 ENGL-1301 10:00AM 8 04:05PM 74 06:00PM 28 ENGL-1302 12:15PM 3 02:10PM 10 06:00PM 1 ENGL-2327 12:15PM 9 02:10PM 26 06:00PM 5 ENGL-2332 06:00PM 5 ENGL-2332 06:00PM 2 FREN-2312 10:40AM 2 GEOL-1305 12:00PM 6 GOVT-2305 06:00PM 58 GOVT-2306 10:40AM 4 06:00PM 36 HART-1403 05:00PM 36 HART-1407 09:00AM 3 06:00PM 7 HART-1441 09:00AM 3 06:00PM 6 HART-1445 06:00PM 6 HART-1445 06:00PM 2		DEVW-1413	12:15PM	
12:15PM 2 06:00PM 1 EMSP-1160 N/A 93 EMSP-1501 08:50AM 45 05:30PM 63 ENGL-1301 10:00AM 8 04:05PM 74 06:00PM 28 ENGL-1302 12:15PM 3 02:10PM 10 06:00PM 1 ENGL-2327 12:15PM 9 02:10PM 26 06:00PM 5 ENGL-2332 06:00PM 5 ENGL-2332 10:40AM 2 FREN-2312 10:40AM 2 GEOL-1305 12:00PM 6 GOVT-2305 06:00PM 58 GOVT-2306 10:40AM 4 06:00PM 36 HART-1403 05:00PM 6 HART-1441 09:00AM 3 06:00PM 7 HART-1441 09:00AM 3 06:00PM 6 HART-1445 06:00PM 6 HART-1445 06:00PM 2 HART-1445 06:00PM 2 HART-1445 06:00PM 2 HART-1445 06:00PM 2		DSAE-2337	08:30AM	2
06:00PM 1 EMSP-1160 N/A 93 EMSP-1501 08:50AM 45 05:30PM 63 ENGL-1301 10:00AM 8 04:05PM 74 06:00PM 28 ENGL-1302 12:15PM 3 02:10PM 10 06:00PM 1 ENGL-2327 12:15PM 9 02:10PM 26 06:00PM 5 ENGL-2332 06:00PM 5 ENGL-2332 10:40AM 2 GEOL-1305 12:00PM 6 GOVT-2305 06:00PM 58 GOVT-2306 10:40AM 4 06:00PM 36 HART-1403 05:00PM 6 HART-1407 09:00AM 2 05:00PM 7 HART-1441 09:00AM 3 06:00PM 6 HART-1445 06:00PM 6 HART-1445 06:00PM 2 </td <td></td> <td>ECON-2301</td> <td>09:05AM</td> <td>14</td>		ECON-2301	09:05AM	14
EMSP-1160 N/A 93 EMSP-1501 08:50AM 45 05:30PM 63 ENGL-1301 10:00AM 8 04:05PM 74 06:00PM 28 ENGL-1302 12:15PM 3 02:10PM 10 06:00PM 1 ENGL-2327 12:15PM 9 02:10PM 26 06:00PM 5 ENGL-2332 06:00PM 5 ENGL-2332 10:40AM 2 FREN-2312 10:40AM 2 GEOL-1305 12:00PM 6 GOVT-2305 06:00PM 58 GOVT-2306 10:40AM 4 06:00PM 36 HART-1403 05:00PM 6 HART-1441 09:00AM 3 06:00PM 7 HART-1441 09:00AM 3 06:00PM 6 HART-1445 06:00PM 6 HART-1445 06:00PM 6 HART-1445 06:00PM 2 HART-1445 06:00PM 2			12:15PM	2
EMSP-1501 08:50AM 45 05:30PM 63 ENGL-1301 10:00AM 8 04:05PM 74 06:00PM 28 ENGL-1302 12:15PM 3 02:10PM 10 06:00PM 1 ENGL-2327 12:15PM 9 02:10PM 26 06:00PM 5 ENGL-2332 06:00PM 5 ENGL-2332 06:00PM 2 FREN-2312 10:40AM 2 GEOL-1305 12:00PM 6 GOVT-2305 06:00PM 58 GOVT-2306 10:40AM 4 06:00PM 36 HART-1403 05:00PM 36 HART-1407 09:00AM 2 05:00PM 7 HART-1441 09:00AM 3 06:00PM 6 HART-1445 06:00PM 6 HART-1445 06:00PM 6 HART-1445 06:00PM 2 HART-2431 06:00PM 2			06:00PM	1
05:30PM 63 ENGL-1301 10:00AM 8 04:05PM 74 06:00PM 28 ENGL-1302 12:15PM 3 02:10PM 10 06:00PM 1 ENGL-2327 12:15PM 9 02:10PM 26 06:00PM 5 ENGL-2332 06:00PM 2 FREN-2312 10:40AM 2 GEOL-1305 12:00PM 6 GOVT-2305 06:00PM 58 GOVT-2305 06:00PM 36 HART-1403 05:00PM 4 06:00PM 36 HART-1407 09:00AM 2 05:00PM 7 HART-1441 09:00AM 3 06:00PM 6 HART-1445 06:00PM 2 HART-2431 06:00PM 3		EMSP-1160	N/A	93
ENGL-1301 10:00AM 8 04:05PM 74 06:00PM 28 ENGL-1302 12:15PM 3 02:10PM 10 06:00PM 1 ENGL-2327 12:15PM 9 02:10PM 26 06:00PM 5 ENGL-2332 06:00PM 5 ENGL-2332 10:40AM 2 GEOL-1305 12:00PM 6 GOVT-2305 06:00PM 58 GOVT-2306 10:40AM 4 06:00PM 36 HART-1403 05:00PM 6 HART-1441 09:00AM 2 05:00PM 7 HART-1441 09:00AM 3 06:00PM 6 HART-1445 06:00PM 6 HART-1445 06:00PM 6 HART-1445 06:00PM 2 HART-2431 06:00PM 3		EMSP-1501	08:50AM	45
04:05PM 74 06:00PM 28 ENGL-1302 12:15PM 3 02:10PM 10 06:00PM 1 ENGL-2327 12:15PM 9 02:10PM 26 06:00PM 5 ENGL-2332 06:00PM 2 FREN-2312 10:40AM 2 GEOL-1305 12:00PM 6 GOVT-2305 06:00PM 58 GOVT-2306 10:40AM 4 06:00PM 36 HART-1403 05:00PM 6 HART-1407 09:00AM 2 05:00PM 7 HART-1441 09:00AM 3 06:00PM 6 HART-1445 06:00PM 6 HART-2431 06:00PM 3			05:30PM	63
06:00PM 28 ENGL-1302 12:15PM 3 02:10PM 10 06:00PM 1 ENGL-2327 12:15PM 9 02:10PM 26 06:00PM 5 ENGL-2332 06:00PM 2 FREN-2312 10:40AM 2 GEOL-1305 12:00PM 6 GOVT-2305 06:00PM 58 GOVT-2306 10:40AM 4 06:00PM 36 HART-1403 05:00PM 6 HART-1407 09:00AM 2 05:00PM 7 HART-1441 09:00AM 3 06:00PM 6 HART-1445 06:00PM 6 HART-2431 06:00PM 3		ENGL-1301	10:00AM	8
ENGL-1302 12:15PM 3 02:10PM 10 06:00PM 1 ENGL-2327 12:15PM 9 02:10PM 26 06:00PM 5 ENGL-2332 06:00PM 2 FREN-2312 10:40AM 2 GEOL-1305 12:00PM 6 GOVT-2305 06:00PM 58 GOVT-2306 10:40AM 4 06:00PM 36 HART-1403 05:00PM 6 HART-1441 09:00AM 3 06:00PM 7 HART-1441 09:00AM 3 06:00PM 6 HART-1445 06:00PM 6 HART-1445 06:00PM 2 HART-2431 06:00PM 3			04:05PM	74
02:10PM 10 06:00PM 1 ENGL-2327 12:15PM 9 02:10PM 26 06:00PM 5 ENGL-2332 06:00PM 2 FREN-2312 10:40AM 2 GEOL-1305 12:00PM 6 GOVT-2305 06:00PM 58 GOVT-2306 10:40AM 4 06:00PM 36 HART-1403 05:00PM 6 HART-1407 09:00AM 2 05:00PM 7 HART-1441 09:00AM 3 06:00PM 6 HART-1445 06:00PM 6 HART-2431 06:00PM 3			06:00PM	28
06:00PM 1 ENGL-2327 12:15PM 9 02:10PM 26 06:00PM 5 ENGL-2332 06:00PM 2 FREN-2312 10:40AM 2 GEOL-1305 12:00PM 6 GOVT-2305 06:00PM 58 GOVT-2306 10:40AM 4 06:00PM 36 HART-1403 05:00PM 6 HART-1407 09:00AM 2 05:00PM 7 HART-1441 09:00AM 3 06:00PM 6 HART-1445 06:00PM 6 HART-2431 06:00PM 3		ENGL-1302	12:15PM	3
ENGL-2327 12:15PM 9 02:10PM 26 06:00PM 5 ENGL-2332 06:00PM 2 FREN-2312 10:40AM 2 GEOL-1305 12:00PM 6 GOVT-2305 06:00PM 58 GOVT-2306 10:40AM 4 06:00PM 36 HART-1403 05:00PM 6 HART-1407 09:00AM 2 05:00PM 7 HART-1441 09:00AM 3 06:00PM 3 06:00PM 3 06:00PM 3 06:00PM 3			02:10PM	10
02:10PM 26 06:00PM 5 ENGL-2332 06:00PM 2 FREN-2312 10:40AM 2 GEOL-1305 12:00PM 6 GOVT-2305 06:00PM 58 GOVT-2306 10:40AM 4 06:00PM 36 HART-1403 05:00PM 6 HART-1407 09:00AM 2 05:00PM 7 HART-1441 09:00AM 3 06:00PM 6 HART-1445 06:00PM 2 HART-2431 06:00PM 3			06:00PM	1
06:00PM 5 ENGL-2332 06:00PM 2 FREN-2312 10:40AM 2 GEOL-1305 12:00PM 6 GOVT-2305 06:00PM 58 GOVT-2306 10:40AM 4 06:00PM 36 HART-1403 05:00PM 6 HART-1407 09:00AM 2 05:00PM 7 HART-1441 09:00AM 3 06:00PM 6 HART-1445 06:00PM 2 HART-2431 06:00PM 3		ENGL-2327	12:15PM	9
ENGL-2332 06:00PM 2 FREN-2312 10:40AM 2 GEOL-1305 12:00PM 6 GOVT-2305 06:00PM 58 GOVT-2306 10:40AM 4 06:00PM 36 HART-1403 05:00PM 6 HART-1407 09:00AM 2 05:00PM 7 HART-1441 09:00AM 3 06:00PM 3 HART-1445 06:00PM 6 HART-2431 06:00PM 3			02:10PM	26
FREN-2312 10:40AM 2 GEOL-1305 12:00PM 6 GOVT-2305 06:00PM 58 GOVT-2306 10:40AM 4 06:00PM 36 HART-1403 05:00PM 6 HART-1407 09:00AM 2 05:00PM 7 HART-1441 09:00AM 3 06:00PM 6 HART-1445 06:00PM 2 HART-2431 06:00PM 3			06:00PM	5
GEOL-1305 12:00PM 6 GOVT-2305 06:00PM 58 GOVT-2306 10:40AM 4 06:00PM 36 HART-1403 05:00PM 6 HART-1407 09:00AM 2 05:00PM 7 HART-1441 09:00AM 3 06:00PM 6 HART-1445 06:00PM 2 HART-2431 06:00PM 3		ENGL-2332	06:00PM	2
GOVT-2305 06:00PM 58 GOVT-2306 10:40AM 4 06:00PM 36 HART-1403 05:00PM 6 HART-1407 09:00AM 2 05:00PM 7 HART-1441 09:00AM 3 06:00PM 6 HART-1445 06:00PM 2 HART-2431 06:00PM 3		FREN-2312	10:40AM	2
GOVT-2306 10:40AM 4 06:00PM 36 HART-1403 05:00PM 6 HART-1407 09:00AM 2 05:00PM 7 HART-1441 09:00AM 3 06:00PM 6 HART-1445 06:00PM 2 HART-2431 06:00PM 3		GEOL-1305	12:00PM	6
06:00PM 36 HART-1403 05:00PM 6 HART-1407 09:00AM 2 05:00PM 7 HART-1441 09:00AM 3 06:00PM 6 HART-1445 06:00PM 2 HART-2431 06:00PM 3		GOVT-2305	06:00PM	58
HART-1403 05:00PM 6 HART-1407 09:00AM 2 05:00PM 7 HART-1441 09:00AM 3 06:00PM 6 HART-1445 06:00PM 2 HART-2431 06:00PM 3		GOVT-2306	10:40AM	4
HART-1407 09:00AM 2 05:00PM 7 HART-1441 09:00AM 3 06:00PM 6 HART-1445 06:00PM 2 HART-2431 06:00PM 3			06:00PM	36
HART-1407 09:00AM 2 05:00PM 7 HART-1441 09:00AM 3 06:00PM 6 HART-1445 06:00PM 2 HART-2431 06:00PM 3		HART-1403	05:00PM	6
HART-1441 09:00AM 3 06:00PM 6 HART-1445 06:00PM 2 HART-2431 06:00PM 3			09:00AM	2
06:00PM 6 HART-1445 06:00PM 2 HART-2431 06:00PM 3			05:00PM	7
HART-1445 06:00PM 2 HART-2431 06:00PM 3		HART-1441	09:00AM	3
HART-2431 06:00PM 3			06:00PM	6
		HART-1445	06:00PM	2
LUCT 4004 40:45DM		HART-2431	06:00PM	3
IniS1-1301 12:15РМ 4		HIST-1301	12:15PM	4
06:00PM 13			06:00PM	13
HIST-1302 09:05AM 5		HIST-1302	09:05AM	5
12:15PM 9			12:15PM	9

Preliminary Enrollment Report Summer 2003

			Students
ocation.	Course	Time	Turned Away
RVS	HIST-1302	02:10PM	19
		04:05PM	9
		06:00PM	3
	HPRS-1206	10:00AM	110
		12:20PM	123
	HPRS-2300	10:00AM	73
		12:00PM	105
		02:10PM	7
		05:30PM	87
	HRGY-1401	08:00AM	1
		01:30PM	1
		07:00PM	2
	HRGY-1409	01:30PM	2
	HRGY-1491	08:00AM	1
		01:30PM	1
	JAPN-1511	09:00AM	1
	JAPN-1512	09:00AM	4
	KINE-1101	05:30PM	10
	KINE-1120	06:00PM	3
	KINE-1145	12:15PM	1
	MATD-0162	12:00PM	2
	MATD-0330	07:55AM	13
		01:00PM	16
		01:20PM	8
		05:40PM	8
		06:00PM	31
	MATD-0370	09:40AM	6
		12:15PM	21
		02:10PM	15
		03:25PM	5
		06:00PM	15
		07:00PM	2
	MATD-0390	10:05AM	16
		12:15PM	3
		01:05PM	17
		05:00PM	11
		05:40PM	10
	MATH-1314	09:05AM	2
		12:15PM	4
	MATH-1332	04:00PM	33

			Students
Location	Course	Time	Turned Away
RVS	MATH-2412	05:20PM	2
	MATH-2413	06:00PM	14
	MATH-2414	06:00PM	23
	MLAB-2434	09:00AM	2
	MTRC-1402	05:00PM	8
	PHIL-1301	06:00PM	13
	PHYS-1401	08:00AM	22
		02:00PM	15
	POFT-1231	N/A	1
	PSYC-2301	10:40AM	20
		02:10PM	41
		06:00PM	40
	RADR-2335	09:00AM	1
	RNSG-1105	04:00PM	41
	RNSG-2162	N/A	2
	RNSG-2263	N/A	5
	RNSG-2402	03:00PM	3
	SMER-1401	05:00PM	3
	SMER-1431	05:00PM	2
	SMFT-1473	06:00PM	1
	SMFT-2472	08:00AM	2
	SPAN-1511	09:00AM	15
		12:00PM	6
		06:00PM	14
	SPAN-1512	08:00AM	19
		09:00AM	24
		10:15AM	23
		01:00PM	18
	SPAN-2311	09:05AM	23
	0.720	10:40AM	21
		06:00PM	18
		07:00PM	6
	SPAN-2312	09:05AM	23
	13	10:40AM	48
		02:10PM	25
		06:00PM	25
		07:00PM	19
	SPCH-1311	09:05AM	14
	3, 3,, 10,,	06:00PM	57
	SPCH-1315	12:15PM	47

Preliminary Enrollment Report Summer 2003

			Students
Location	Course	Time	Turned Away
RVS	WDWK-1291	05:00PM	1
	WDWK-1491	05:00PM	1
	WLDG-1405	05:00PM	5
	WLDG-1413	05:00PM	3
	WLDG-1417	11:35AM	1
		05:00PM	3
	WLDG-1425	11:35AM	5
		05:00PM	2
	WLDG-1428	07:55AM	1
		11:35AM	1
		05:00PM	7
	WLDG-1434	11:35AM	3
		05:00PM	8
	WLDG-1435	11:35AM	1
	WLDG-1457	11:35AM	1
	WLDG-1491	11:35AM	5
		05:00PM	1
	WLDG-2406	05:00PM	3
	WLDG-2413	07:55AM	1
		11:35AM	5
		05:00PM	1
	WLDG-2433	11:35AM	4
	WLDG-2440	11:35AM	3
		05:00PM	3
	WLDG-2441	05:00PM	3
EXT	ENGL-1301	06:00PM	14
	ENGL-2323	06:00PM	1
	GOVT-2305	05:30PM	9
		06:00PM	1
	GOVT-2306	06:00PM	1
	HIST-1301	05:30PM	4
		06:00PM	12
	HIST-1302	10:30AM	3
		06:00PM	15
	MATH-1314	06:00PM	1
	PHIL-1301	10:30AM	4
	PSYC-2301	05:30PM	2
	SPCH-1311	06:00PM	11
	SPCH-1315	06:00PM	2

			Students
Location	Course	Time	Turned Away
TEL	ACCT-2301	N/A	18
	ACNT-1171	N/A	3
	ANTH-2301	N/A	14
	ARTS-1301	N/A	97
	ARTS-1303	N/A	73
	ARTS-1304	N/A	6
	ARTS-2316	N/A	11
	BIOL-1308	N/A	353
	BIOL-1406	N/A	37
	BIOL-2306	N/A	99
	BUSG-2371	N/A	7
	BUSI-1301	N/A	12
	BUSI-1307	N/A	4
	CJSA-1348	N/A	8
	COMM-2327	N/A	8
	COSC-1300	N/A	49
	COSC-1301	N/A	157
	COSC-1315	N/A	10
	CRIJ-1301	N/A	20
	CRIJ-1310	N/A	9
	CRIJ-1313	N/A	1
	DEVR-1313	N/A	5
	ECON-2301	N/A	191
	ECON-2302	N/A	157
	ENGL-1301	N/A	324
	ENGL-1302	N/A	607
	ENGL-2307	N/A	13
	ENGL-2327	N/A	126
	ENGL-2328	N/A	95
	ENGL-2342	N/A	386
	GEOG-1301	N/A	64
	GOG-2433	N/A	24
	GOVT-2305	N/A	1973
	GOVT-2306	N/A	2683
	GRPH-1457	N/A	1
	HIS-1643	N/A	10
	HIS-1663	N/A	10
	HIST-1301	N/A	2358
	HIST-1302	N/A	2703
	HIST-2301	N/A	45

Preliminary Enrollment Report Summer 2003

			Students
_ocation	Course	Time	Turned Away
EL	HIST-2311	N/A	47
	HIST-2312	N/A	15
	HIST-2341	N/A	17
	HIST-2380	N/A	6
	HIST-2381	N/A	6
	HPRS-1106	N/A	89
	HPRS-1206	N/A	82
	HPRS-2300	N/A	68
	HUMA-1301	N/A	325
	ITNW-1337	N/A	4
	ITSE-1411	N/A	6
	ITSE-2317	N/A	2
	ITSE-2321	N/A	2
	KINE-1304	N/A	17
	KINE-1305	N/A	22
	MATD-0330	N/A	21
	MATD-0370	N/A	44
	MATD-0390	N/A	37
	MATH-1314	N/A	26
	PHIL-1301	N/A	144
	PHIL-1304	N/A	16
	PHIL-2306	N/A	99
	PSYC-2301	N/A	156
	PSYC-2314	N/A	175
	PSYC-2319	N/A	20
	RELE-1406	N/A	3
	RNSG-2213	N/A	8
	SOCI-1301	N/A	48
	SOCI-1306	N/A	19
	SOCI-2326	N/A	17
	SOCI-2336	N/A	6
	SPCH-1311	N/A	98
	SPCH-1315	N/A	145
	SPCH-1318	N/A	130
	TECA-1303	12:15PM	2
	TRVM-1327	N/A	5

			Students
Location	Course	Time	Turned Away
SIT	ANTH-2302	N/A	1
	ARTS-1316	05:50PM	5
	BIOL-1411	01:00PM	16
	BIOL-1424	09:00AM	2
	CDEC-1417	06:00PM	3
	CDEC-2424	06:00PM	2
	ECON-2302	08:30AM	18
		11:00AM	13
	ENGL-1301	09:00AM	16
	GOVT-2305	08:30AM	17
		11:00AM	24
	HITT-1270	08:00AM	7
	HPRS-2200	04:15PM	10
	KINE-1103	09:00PM	1
	PHTC-1306	04:45PM	5
	PHTC-2401	09:00AM	1
	TECA-1303	08:00AM	1

Preliminary Enrollment Report Summer 2003

			COUNTS					PERCEN	TS	
	Turned	Found	Did not find	Enrolled	d at ACC		Found	Did not find	Enrolled	Lat ACC
Course	Away	Another	Another	Yes	No.		Another	Another	Yes	No
HIST-1301	834	428	406	273	133		51.3%	48.7%	67.2%	32.8%
GOVT-2305	877	504	373	250	123	-	57.5%	42.5%	67.0%	33.0%
HIST-1302	811	452	359	241	118	T.	55.7%	44.3%	67.1%	32.9%
BIO-1714	480	125	355	219	136	ľ	26.0%	74.0%	61.7%	38.3%
GOVT-2306	853	538	315	189	126	ľ	63.1%	36.9%	60.0%	40.0%
PSYC-2301	345	102	243	172	71		29.6%	70.4%	70.8%	29.2%
HUMA-1301	262	35	227	180	47		13.4%	86.6%	79.3%	20.7%
SPCH-1311	301	84	217	178	39		27.9%	72.1%	82.0%	18.0%
ENGL-1302	375	167	208	134	74		44.5%	55.5%	64.4%	35.6%
ENGL-1301	398	192	206	139	67		48.2%	51.8%	67.5%	32.5%
SPCH-1315	267	82	185	143	42		30.7%	69.3%	77.3%	22.7%
ENGL-2327	199	19	180	145	35		9.5%	90.5%	80.6%	19.4%
ENGL-2342	250	70	180	135	45		28.0%	72.0%	75.0%	25.0%
HPRS-1206	215	42	173	115	58		19.5%	80.5%	66.5%	33.5%
BIOL-2420	225	55	170	112	58		24.4%	75.6%	65.9%	34.1%
ECON-2301	269	99	170	124	46		36.8%	63.2%	72.9%	27.1%
PHIL-1301	208	46	162	131	31		22.1%	77.9%	80.9%	19.1%
BIOL-1308	204	64	140	105	35		31.4%	68.6%	75.0%	25.0%
HPRS-2300	202	62	140	82	58		30.7%	69.3%	58.6%	41.4%
PSYC-2314	171	36	135	86	49		21.1%	78.9%	63.7%	36.3%
SPCH-1318	139	19	120	93	27		13.7%	86.3%	77.5%	22.5%
ARTS-1303	133	16	117	92	25		12.0%	88.0%	78.6%	21.4%
PHYS-1401	200	85	115	73	42		42.5%	57.5%	63.5%	36.5%
ECON-2302	167	55	112	81	31		32.9%	67.1%	72.3%	27.7%
SPAN-1511	168	60	108	71	37		35.7%	64.3%	65.7%	34.3%
CHEM-1411	152	56	96	56	40		36.8%	63.2%	58.3%	41.7%

Preliminary Enrollment Report Summer 2003

			COUNTS					PERCEN	TS	
	Turned	Found	Did not find	Enrolled	l at ACC		Found	Did not find	<u>Enrolled</u>	at ACC
Course	Away	Another	Another	Yes	No		Another	Another	Yes	No
ENGL-2328	102	6	96	73	23		5.9%	94.1%	76.0%	24.0%
BIO-1724	107	19	88	64	24		17.8%	82.2%	72.7%	27.3%
COSC-1301	124	36	88	54	34		29.0%	71.0%	61.4%	38.6%
PHIL-2306	108	20	88	72	16		18.5%	81.5%	81.8%	18.2%
ARTS-1301	97	11	86	65	21		11.3%	88.7%	75.6%	24.4%
HPRS-1106	89	4	85	54	31		4.5%	95.5%	63.5%	36.5%
MATD-0370	177	96	81	50	31		54.2%	45.8%	61.7%	38.3%
BIOL-1406	103	24	79	58	21		23.3%	76.7%	73.4%	26.6%
SPAN-1512	165	87	78	41	37		52.7%	47.3%	52.6%	47.4%
BIOL-2401	84	13	71	50	21		15.5%	84.5%	70.4%	29.6%
MATD-0330	127	57	70	36	34		44.9%	55.1%	51.4%	48.6%
CHEM-1412	118	51	67	42	25		43.2%	56.8%	62.7%	37.3%
MATD-0390	138	73	65	37	28		52.9%	47.1%	56.9%	43.1%
MATH-1332	112	50	62	40	22		44.6%	55.4%	64.5%	35.5%
ARTS-1316	73	12	61	38	23		16.4%	83.6%	62.3%	37.7%
GEOG-1301	56	6	50	42	8		10.7%	89.3%	84.0%	16.0%
BIOL-2402	53	4	49	31	18		7.5%	92.5%	63.3%	36.7%
SPAN-2311	133	85	48	23	25		63.9%	36.1%	47.9%	52.1%
BIOL-1408	59	13	46	38	8		22.0%	78.0%	82.6%	17.4%
SOCI-1301	66	20	46	39	7		30.3%	69.7%	84.8%	15.2%
SPAN-2312	163	117	46	28	18		71.8%	28.2%	60.9%	39.1%
CHEM-1405	63	19	44	28	16		30.2%	69.8%	63.6%	36.4%
EMSP-1501	57	13	44	11	33		22.8%	77.2%	25.0%	75.0%
BIOL-1407	47	5	42	31	11		10.6%	89.4%	73.8%	26.2%
BIOL-2421	49	7	42	26	16		14.3%	85.7%	61.9%	38.1%
RNSG-1105	61	19	42	26	16		31.1%	68.9%	61.9%	38.1%

Preliminary Enrollment Report Summer 2003

			COUNTS			[PERCEN	TS	
	Turned	Found	Did not find	Enrolled	at ACC		Found	Did not find	Enrolled	at ACC
Course	Away	Another	Another	Yes	No		Another	Another	Yes	No
EMSP-1160	53	12	41	14	27		22.6%	77.4%	34.1%	65.9%
HIST-2301	45	6	39	32	7		13.3%	86.7%	82.1%	17.9%
HIST-2311	47	8	39	34	5		17.0%	83.0%	87.2%	12.8%
MUSI-1301	47	8	39	30	9		17.0%	83.0%	76.9%	23.1%
PHYS-1402	76	38	38	24	14		50.0%	50.0%	63.2%	36.8%
ARTS-2346	43	6	37	28	9		14.0%	86.0%	75.7%	24.3%
BIOL-2306	72	36	36	25	11		50.0%	50.0%	69.4%	30.6%
MATH-1314	72	37	35	23	12		51.4%	48.6%	65.7%	34.3%
MUSI-1306	36	4	32	21	11		11.1%	88.9%	65.6%	34.4%
MATH-1342	56	28	28	22	6		50.0%	50.0%	78.6%	21.4%
DRAM-1310	28	2	26	19	7		7.1%	92.9%	73.1%	26.9%
BIOL-1409	28	3	25	22	3		10.7%	89.3%	88.0%	12.0%
MATH-2414	53	28	25	15	10		52.8%	47.2%	60.0%	40.0%
GEOL-1305	35	11	24	21	3		31.4%	68.6%	87.5%	12.5%
PSYC-2317	31	7	24	15	9		22.6%	77.4%	62.5%	37.5%
COSC-1300	35	12	23	15	8		34.3%	65.7%	65.2%	34.8%
ACCT-2301	38	18	20	13	7		47.4%	52.6%	65.0%	35.0%
ARTS-1311	21	1	20	14	6		4.8%	95.2%	70.0%	30.0%
COMM-1335	24	4	20	14	6		16.7%	83.3%	70.0%	30.0%
SLNG-1404	28	8	20	13	7		28.6%	71.4%	65.0%	35.0%
CHEM-2423	27	8	19	8	11		29.6%	70.4%	42.1%	57.9%
CRIJ-1301	20	1	19	16	3		5.0%	95.0%	84.2%	15.8%
GEOL-1403	21	2	19	15	4		9.5%	90.5%	78.9%	21.1%
PSYC-2319	20	1	19	14	5		5.0%	95.0%	73.7%	26.3%
ARTS-1317	19	1	18	13	5		5.3%	94.7%	72.2%	27.8%
GOG-2433	25	7	18	12	6		28.0%	72.0%	66.7%	33.3%

Preliminary Enrollment Report Summer 2003

			COUNTS					PERCEN	ITS	
	Turned	Found	Did not find	Enrolle	d at ACC		Found	Did not find	Enrolled	l at ACC
Course	Away	Another	Another	Yes	No		Another	Another	Yes	No
KINE-1305	20	2	18	17	1		10.0%	90.0%	94.4%	5.6%
SOCI-1306	19	1	18	15	3		5.3%	94.7%	83.3%	16.7%
HIST-2341	17	0	17	16	1		0.0%	100.0%	94.1%	5.9%
KINE-1304	17	0	17	14	3		0.0%	100.0%	82.4%	17.6%
ARTS-2333	17	1	16	11	5		5.9%	94.1%	68.8%	31.3%
PHIL-1304	16	0	16	12	4		0.0%	100.0%	75.0%	25.0%
SOCI-2326	17	1	16	12	4		5.9%	94.1%	75.0%	25.0%
ARTS-1312	18	3	15	11	4		16.7%	83.3%	73.3%	26.7%
ANTH-2301	15	1	14	11	3		6.7%	93.3%	78.6%	21.4%
ARTS-2316	16	2	14	10	4		12.5%	87.5%	71.4%	28.6%
BIOL-1411	16	2	14	9	5		12.5%	87.5%	64.3%	35.7%
HIST-2312	15	1	14	9	5		6.7%	93.3%	64.3%	35.7%
MATH-2413	38	24	14	9	5		63.2%	36.8%	64.3%	35.7%
BIOL-1323	18	5	13	11	2		27.8%	72.2%	84.6%	15.4%
MATD-0162	23	10	13	7	6		43.5%	56.5%	53.8%	46.2%
PHYS-2425	31	18	13	12	1		58.1%	41.9%	92.3%	7.7%
SOC-2743	18	5	13	8	5		27.8%	72.2%	61.5%	38.5%
ARTS-2347	14	3	11	8	3		21.4%	78.6%	72.7%	27.3%
MATH-1324	19	8	11	7	4		42.1%	57.9%	63.6%	36.4%
HPRS-2200	10	0	10	7	3		0.0%	100.0%	70.0%	30.0%
KINE-1101	10	0	10	6	4		0.0%	100.0%	60.0%	40.0%
KINE-1145	15	5	10	8	2		33.3%	66.7%	80.0%	20.0%
MATH-1316	12	2	10	8	2		16.7%	83.3%	80.0%	20.0%
MUSC-1327	12	2	10	9	1		16.7%	83.3%	90.0%	10.0%
PHYS-1311	11	1	10	10	0		9.1%	90.9%	100.0%	0.0%
COSC-1315	11	2	9	5	4		18.2%	81.8%	55.6%	44.4%

Preliminary Enrollment Report Summer 2003

			COUNTS					PERCEN	ITS	
	Turned	Found	Did not find	Enrolled	d at ACC		Found	Did not find	Enrolled	l at ACC
Course	Away	Another	Another	Yes	No		Another	Another	Yes	No
CRIJ-1310	9	0	9	7	2		0.0%	100.0%	77.8%	22.2%
DNC-1641	10	1	9	8	1		10.0%	90.0%	88.9%	11.1%
HIS-1663	10	1	9	6	3		10.0%	90.0%	66.7%	33.3%
PHYS-1312	10	1	9	7	2		10.0%	90.0%	77.8%	22.2%
PSYC-2306	9	0	9	8	1		0.0%	100.0%	88.9%	11.1%
DESL-1473	8	0	8	4	4		0.0%	100.0%	50.0%	50.0%
DNC-1631	10	2	8	5	3		20.0%	80.0%	62.5%	37.5%
PHYS-2426	50	42	8	8	0		84.0%	16.0%	100.0%	0.0%
CDEC-1417	10	3	7	1	6		30.0%	70.0%	14.3%	85.7%
CJSA-1348	8	1	7	6	1		12.5%	87.5%	85.7%	14.3%
HIS-1643	10	3	7	3	4		30.0%	70.0%	42.9%	57.1%
KINE-1114	7	0	7	6	1		0.0%	100.0%	85.7%	14.3%
MATH-2412	18	11	7	6	1		61.1%	38.9%	85.7%	14.3%
MTRC-1402	8	1	7	2	5		12.5%	87.5%	28.6%	71.4%
ANTH-2351	7	1	6	6	0		14.3%	85.7%	100.0%	0.0%
ARTC-1321	7	1	6	4	2		14.3%	85.7%	66.7%	33.3%
ARTS-1304	6	0	6	4	2		0.0%	100.0%	66.7%	33.3%
DEVW-1413	15	9	6	3	3		60.0%	40.0%	50.0%	50.0%
DFTG-1409	7	1	6	3	3		14.3%	85.7%	50.0%	50.0%
DRAM-1351	9	3	6	5	1		33.3%	66.7%	83.3%	16.7%
HART-1407	8	2	6	3	3		25.0%	75.0%	50.0%	50.0%
HIST-2380	6	0	6	6	0		0.0%	100.0%	100.0%	0.0%
HITT-1270	7	1	6	1	5		14.3%	85.7%	16.7%	83.3%
PHTC-1311	7	1	6	2	4		14.3%	85.7%	33.3%	66.7%
SOCI-2336	6	0	6	6	0		0.0%	100.0%	100.0%	0.0%
WLDG-1425	6	0	6	5	1		0.0%	100.0%	83.3%	16.7%

Preliminary Enrollment Report Summer 2003

			COUNTS					PERCEN	TS	
	Turned	Found	Did not find	Enrolle	d at ACC		Found	Did not find	Enrolled	d at ACC
Course	Away	Another	Another	Yes	No		Another	Another	Yes	No
AUMT-1445	8	3	5	4	1		37.5%	62.5%	80.0%	20.0%
BUSI-1301	12	7	5	4	1		58.3%	41.7%	80.0%	20.0%
DEVW-1403	7	2	5	3	2		28.6%	71.4%	60.0%	40.0%
ENGL-2307	8	3	5	2	3		37.5%	62.5%	40.0%	60.0%
ENGL-2322	6	1	5	5	0		16.7%	83.3%	100.0%	0.0%
FREN-1512	8	3	5	2	3		37.5%	62.5%	40.0%	60.0%
HART-1403	6	1	5	2	3		16.7%	83.3%	40.0%	60.0%
ITSC-1325	5	0	5	3	2		0.0%	100.0%	60.0%	40.0%
ITSE-1411	6	1	5	5	0		16.7%	83.3%	100.0%	0.0%
KINE-1127	8	3	5	3	2		37.5%	62.5%	60.0%	40.0%
LGLA-1303	5	0	5	4	1		0.0%	100.0%	80.0%	20.0%
MUSC-2427	6	1	5	3	2		16.7%	83.3%	60.0%	40.0%
PHTC-1302	5	0	5	2	3		0.0%	100.0%	40.0%	60.0%
PHTC-1306	5	0	5	3	2		0.0%	100.0%	60.0%	40.0%
PHTC-1441	8	3	5	2	3		37.5%	62.5%	40.0%	60.0%
WLDG-1405	5	0	5	0	5		0.0%	100.0%	0.0%	100.0%
ACCT-2302	9	5	4	4	0		55.6%	44.4%	100.0%	0.0%
ACNT-1403	9	5	4	2	2		55.6%	44.4%	50.0%	50.0%
ARTS-2323	5	1	4	1	3		20.0%	80.0%	25.0%	75.0%
AUMT-2417	4	0	4	2	2		0.0%	100.0%	50.0%	50.0%
BUSG-2371	10	6	4	4	0		60.0%	40.0%	100.0%	0.0%
BUSI-1307	4	0	4	4	0		0.0%	100.0%	100.0%	0.0%
CHEM-2425	14	10	4	2	2		71.4%	28.6%	50.0%	50.0%
COMM-2327	8	4	4	4	0		50.0%	50.0%	100.0%	0.0%
DESL-1373	5	1	4	3	1		20.0%	80.0%	75.0%	25.0%
DEVR-1303	5	1	4	2	2		20.0%	80.0%	50.0%	50.0%

Preliminary Enrollment Report Summer 2003

			COUNTS					PERCEN	TS	
	Turned	Found	Did not find		d at ACC			Did not find		d at ACC
Course	Away	Another	Another	Yes	No		Another	Another	Yes	No
ENGL-2311	5	1	4	3	1		20.0%	80.0%	75.0%	25.0%
HART-1441	6	2	4	0	4		33.3%	66.7%	0.0%	100.0%
HIST-2381	6	2	4	4	0		33.3%	66.7%	100.0%	0.0%
IMED-1351	5	1	4	4	0		20.0%	80.0%	100.0%	0.0%
ITSE-2309	6	2	4	2	2		33.3%	66.7%	50.0%	50.0%
MATH-1351	4	0	4	2	2		0.0%	100.0%	50.0%	50.0%
PHTC-1449	6	2	4	2	2		33.3%	66.7%	50.0%	50.0%
SLNG-1445	16	12	4	1	3		75.0%	25.0%	25.0%	75.0%
TRVM-1327	5	1	4	2	2		20.0%	80.0%	50.0%	50.0%
WLDG-1417	4	0	4	2	2		0.0%	100.0%	50.0%	50.0%
WLDG-1428	5	1	4	2	2		20.0%	80.0%	50.0%	50.0%
WLDG-1434	6	2	4	2	2		33.3%	66.7%	50.0%	50.0%
WLDG-2413	4	0	4	3	1		0.0%	100.0%	75.0%	25.0%
ARTC-1305	3	0	3	2	1		0.0%	100.0%	66.7%	33.3%
ARTS-2324	3	0	3	2	1		0.0%	100.0%	66.7%	33.3%
ARTS-2356	3	0	3	1	2		0.0%	100.0%	33.3%	66.7%
BCIS-1305	5	2	3	3	0		40.0%	60.0%	100.0%	0.0%
DEVR-1313	7	4	3	2	1		57.1%	42.9%	66.7%	33.3%
FREN-1511	5	2	3	0	3		40.0%	60.0%	0.0%	100.0%
GEOL-1445	3	0	3	1	2		0.0%	100.0%	33.3%	66.7%
HART-2431	3	0	3	1	2		0.0%	100.0%	33.3%	66.7%
HUDE-0111	4	1	3	2	1		25.0%	75.0%	66.7%	33.3%
ITNW-1337	4	1	3	2	1		25.0%	75.0%	66.7%	33.3%
JAPN-1512	4	1	3	3	0		25.0%	75.0%	100.0%	0.0%
KINE-1120	3	0	3	2	1		0.0%	100.0%	66.7%	33.3%
MATH-1350	7	4	3	2	1		57.1%	42.9%	66.7%	33.3%

Preliminary Enrollment Report Summer 2003

			COUNTS				PERCENTS			
	Turned	Found	Did not find	Enrolle	d at ACC		Found	Did not find	Enrolled	d at ACC
Course	Away	Another	Another	Yes	No		Another	Another	Yes	No
PHTC-2343	6	3	3	1	2		50.0%	50.0%	33.3%	66.7%
RTF-1733	4	1	3	1	2	•	25.0%	75.0%	33.3%	66.7%
SMER-1401	3	0	3	0	3	•	0.0%	100.0%	0.0%	100.0%
WLDG-2406	3	0	3	3	0		0.0%	100.0%	100.0%	0.0%
WLDG-2433	4	1	3	2	1		25.0%	75.0%	66.7%	33.3%
WLDG-2440	4	1	3	3	0		25.0%	75.0%	100.0%	0.0%
WLDG-2441	3	0	3	1	2		0.0%	100.0%	33.3%	66.7%
ACNT-1171	3	1	2	2	0		33.3%	66.7%	100.0%	0.0%
ARTC-2347	2	0	2	1	1		0.0%	100.0%	50.0%	50.0%
AUMT-1405	3	1	2	1	1		33.3%	66.7%	50.0%	50.0%
BIOL-1424	2	0	2	2	0		0.0%	100.0%	100.0%	0.0%
COSC-2425	3	1	2	1	1		33.3%	66.7%	50.0%	50.0%
DESL-1393	4	2	2	1	1		50.0%	50.0%	50.0%	50.0%
DESL-1483	2	0	2	1	1		0.0%	100.0%	50.0%	50.0%
DFTG-1417	3	1	2	0	2		33.3%	66.7%	0.0%	100.0%
ENGL-2332	2	0	2	2	0		0.0%	100.0%	100.0%	0.0%
HART-1445	2	0	2	0	2		0.0%	100.0%	0.0%	100.0%
HRGY-1401	3	1	2	1	1		33.3%	66.7%	50.0%	50.0%
ITSE-2321	2	0	2	2	0		0.0%	100.0%	100.0%	0.0%
KINE-1118	2	0	2	0	2		0.0%	100.0%	0.0%	100.0%
KINE-1128	3	1	2	1	1		33.3%	66.7%	50.0%	50.0%
KINE-1138	2	0	2	1	1		0.0%	100.0%	50.0%	50.0%
KINE-2113	2	0	2	2	0		0.0%	100.0%	100.0%	0.0%
MLAB-2434	2	0	2	2	0		0.0%	100.0%	100.0%	0.0%
MUSC-1331	4	2	2	2	0		50.0%	50.0%	100.0%	0.0%
RNSG-2213	8	6	2	2	0		75.0%	25.0%	100.0%	0.0%

Preliminary Enrollment Report Summer 2003


			COUNTS					PERCEN	ITS	
	Turned	Found	Did not find	Enrolle	d at ACC		Found	Did not find	Enrolled	d at ACC
Course	Away	Another	Another	Yes	No		Another	Another	Yes	No
RSTO-1319	2	0	2	1	1		0.0%	100.0%	50.0%	50.0%
SMER-1431	2	0	2	1	1		0.0%	100.0%	50.0%	50.0%
WLDG-1491	3	1	2	1	1		33.3%	66.7%	50.0%	50.0%
ARTC-1317	2	1	1	1	0		50.0%	50.0%	100.0%	0.0%
ARTC-1345	2	1	1	1	0		50.0%	50.0%	100.0%	0.0%
ARTC-2305	1	0	1	1	0		0.0%	100.0%	100.0%	0.0%
ARTS-2317	1	0	1	0	1		0.0%	100.0%	0.0%	100.0%
ARTS-2326	1	0	1	1	0		0.0%	100.0%	100.0%	0.0%
ARTS-2334	1	0	1	0	1		0.0%	100.0%	0.0%	100.0%
AUMT-2428	2	1	1	1	0		50.0%	50.0%	100.0%	0.0%
CDEC-2424	2	1	1	0	1		50.0%	50.0%	0.0%	100.0%
CETT-1405	2	1	1	1	0		50.0%	50.0%	100.0%	0.0%
CETT-1445	1	0	1	1	0		0.0%	100.0%	100.0%	0.0%
CRIJ-1306	1	0	1	1	0		0.0%	100.0%	100.0%	0.0%
CRIJ-1307	1	0	1	0	1		0.0%	100.0%	0.0%	100.0%
CRIJ-1313	1	0	1	1	0		0.0%	100.0%	100.0%	0.0%
DESL-0663	1	0	1	1	0		0.0%	100.0%	100.0%	0.0%
DESL-1383	2	1	1	0	1		50.0%	50.0%	0.0%	100.0%
DESL-1493	4	3	1	1	0		75.0%	25.0%	100.0%	0.0%
DNC-2641	1	0	1	1	0		0.0%	100.0%	100.0%	0.0%
DSAE-2337	2	1	1	1	0		50.0%	50.0%	100.0%	0.0%
ENGL-2323	1	0	1	0	1		0.0%	100.0%	0.0%	100.0%
GRPH-1457	1	0	1	1	0		0.0%	100.0%	100.0%	0.0%
HRGY-1409	2	1	1	0	1		50.0%	50.0%	0.0%	100.0%
HRGY-1491	2	1	1	1	0		50.0%	50.0%	100.0%	0.0%
IMED-1301	1	0	1	0	1		0.0%	100.0%	0.0%	100.0%

Preliminary Enrollment Report Summer 2003

			COUNTS					PERCEN	ITS	
	Turned	Found	Did not find	Enrolle	d at ACC		Found	Did not find	Enrolled	d at ACC
Course	Awav	Another	Another	Yes	No		Another	Another	Yes	No
ITSE-1345	7 (Way	0	1	1	0		0.0%	100.0%	100.0%	0.0%
ITSE-2317	2	1	1	1	0	•	50.0%	50.0%	100.0%	0.0%
JAPN-1511	1	0	1	0	1	•	0.0%	100.0%	0.0%	
KINE-1103	<u>'</u> 1	0	1	0	1	•	0.0%	100.0%	0.0%	
MUSC-1333	<u>.</u> 1	0	1	1	0		0.0%	100.0%	100.0%	0.0%
MUSP-1150	3	2	1	1	0		66.7%	33.3%	100.0%	0.0%
PHTC-2401	1	0	<u>.</u> 1	0	1	•	0.0%	100.0%	0.0%	
RELE-1406	3	2	1	0	1		66.7%	33.3%	0.0%	
RNSG-2162	2	1	1	1	0		50.0%	50.0%	100.0%	0.0%
SLNG-1317	3	2	1	1	0		66.7%	33.3%	100.0%	0.0%
SMFT-1473	1	0	1	1	0	•	0.0%	100.0%	100.0%	0.0%
SMFT-2472	2	1	1	1	0	•	50.0%	50.0%	100.0%	0.0%
TECA-1303	2	1	1	1	0	•	50.0%	50.0%	100.0%	0.0%
WDWK-1291	1	0	1	0	1		0.0%	100.0%	0.0%	100.0%
WDWK-1491	1	0	1	1	0		0.0%	100.0%	100.0%	0.0%
WLDG-1413	3	2	1	0	1		66.7%	33.3%	0.0%	100.0%
ACNT-2330	1	1	0	0	0		100.0%	0.0%		
ACNT-2376	1	1	0	0	0		100.0%	0.0%		
ANTH-2302	1	1	0	0	0		100.0%	0.0%		
COSC-1320	4	4	0	0	0		100.0%	0.0%		
FREN-2312	2	2	0	0	0		100.0%	0.0%		
IMED-1316	1	1	0	0	0		100.0%	0.0%		
MATH-1476	4	4	0	0	0		100.0%	0.0%		
POFT-1231	1	1	0	0	0		100.0%	0.0%		
RADR-2335	1	1	0	0	0		100.0%	0.0%		
RNSG-2263	4	4	0	0	0		100.0%	0.0%		

Preliminary Enrollment Report Summer 2003

			COUNTS					PERCEN	TS	
Course	Turned Away	Found Another	Did not find Another	Enrolle Yes	d at ACC No		Found Another	Did not find Another	Enrolled Yes	at ACC No
	Away	Another	Another	1 63	110				103	110
RNSG-2402	3	3	0	0	0		100.0%	0.0%		
SLNG-1444	1	1	0	0	0		100.0%	0.0%		
WLDG-1435	1	1	0	0	0		100.0%	0.0%		
WLDG-1457	1	1	0	0	0		100.0%	0.0%		
Group Total	13,439	5,016	8,423	5,785	2,638		37.3%	62.7%	68.7%	31.3%



Preliminary Enrollment Report Summer 2003

			COUNTS					PERCEN	TS	
	Turned	Found	Did not find	Enrolled	at ACC		Found	Did not find	Enrolled	I at ACC
Course	Away	Another	Another	Yes	No		Another	Another	Yes	No
BIO-1714	480	125	355	219	136		26.0%	74.0%	61.7%	38.3%
BIOL-2420	225	55	170	112	58		24.4%	75.6%	65.9%	34.1%
PSYC-2301	228	70	158	116	42		30.7%	69.3%	73.4%	26.6%
SPCH-1311	213	64	149	125	24		30.0%	70.0%	83.9%	16.1%
HPRS-1206	182	40	142	100	42		22.0%	78.0%	70.4%	29.6%
ENGL-1301	225	104	121	84	37		46.2%	53.8%	69.4%	30.6%
HPRS-2300	175	60	115	70	45		34.3%	65.7%	60.9%	39.1%
PHYS-1401	200	85	115	73	42		42.5%	57.5%	63.5%	36.5%
GOVT-2305	271	163	108	83	25		60.1%	39.9%	76.9%	23.1%
SPAN-1511	168	60	108	71	37		35.7%	64.3%	65.7%	34.3%
CHEM-1411	152	56	96	56	40		36.8%	63.2%	58.3%	41.7%
SPCH-1315	137	47	90	71	19		34.3%	65.7%	78.9%	21.1%
BIO-1724	107	19	88	64	24		17.8%	82.2%	72.7%	27.3%
HIST-1301	211	125	86	57	29		59.2%	40.8%	66.3%	33.7%
ECON-2301	143	65	78	64	14		45.5%	54.5%	82.1%	17.9%
SPAN-1512	165	87	78	41	37		52.7%	47.3%	52.6%	47.4%
PHIL-1301	106	30	76	61	15		28.3%	71.7%	80.3%	19.7%
BIOL-2401	84	13	71	50	21		15.5%	84.5%	70.4%	29.6%
ENGL-2327	80	9	71	60	11		11.3%	88.8%	84.5%	15.5%
CHEM-1412	118	51	67	42	25		43.2%	56.8%	62.7%	37.3%
GOVT-2306	198	131	67	49	18		66.2%	33.8%	73.1%	26.9%
BIOL-1406	88	24	64	49	15		27.3%	72.7%	76.6%	23.4%
ARTS-1303	70	8	62	52	10		11.4%	88.6%	83.9%	16.1%
MATD-0330	109	47	62	34	28		43.1%	56.9%	54.8%	45.2%
MATH-1332	112	50	62	40	22		44.6%	55.4%	64.5%	35.5%
HIST-1302	198	137	61	49	12		69.2%	30.8%	80.3%	19.7%

Preliminary Enrollment Report Summer 2003

			COUNTS					PERCEN	ITS	
	Turned	Found	Did not find	Enrolled	at ACC		Found	Did not find	Enrolled	d at ACC
Course	Away	Another	Another	Yes	No		Another	Another	Yes	No
ARTS-1316	70	12	58	37	21		17.1%	82.9%	63.8%	36.2%
MATD-0370	134	77	57	37	20		57.5%	42.5%	64.9%	35.1%
BIOL-2402	53	4	49	31	18		7.5%	92.5%	63.3%	36.7%
SPAN-2311	133	85	48	23	25		63.9%	36.1%	47.9%	52.1%
BIOL-1408	59	13	46	38	8		22.0%	78.0%	82.6%	17.4%
SPAN-2312	163	117	46	28	18		71.8%	28.2%	60.9%	39.1%
ENGL-1302	92	47	45	29	16		51.1%	48.9%	64.4%	35.6%
PSYC-2314	59	14	45	32	13		23.7%	76.3%	71.1%	28.9%
CHEM-1405	63	19	44	28	16		30.2%	69.8%	63.6%	36.4%
EMSP-1501	57	13	44	11	33		22.8%	77.2%	25.0%	75.0%
MATD-0390	101	57	44	25	19		56.4%	43.6%	56.8%	43.2%
BIOL-1407	47	5	42	31	11		10.6%	89.4%	73.8%	26.2%
BIOL-2421	49	7	42	26	16		14.3%	85.7%	61.9%	38.1%
RNSG-1105	61	19	42	26	16		31.1%	68.9%	61.9%	38.1%
EMSP-1160	53	12	41	14	27		22.6%	77.4%	34.1%	65.9%
MUSI-1301	47	8	39	30	9		17.0%	83.0%	76.9%	23.1%
PHYS-1402	76	38	38	24	14		50.0%	50.0%	63.2%	36.8%
ARTS-2346	43	6	37	28	9		14.0%	86.0%	75.7%	24.3%
MUSI-1306	36	4	32	21	11		11.1%	88.9%	65.6%	34.4%
PHIL-2306	40	8	32	28	4		20.0%	80.0%	87.5%	12.5%
MATH-1342	56	28	28	22	6		50.0%	50.0%	78.6%	21.4%
DRAM-1310	28	2	26	19	7		7.1%	92.9%	73.1%	26.9%
BIOL-1409	28	3	25	22	3		10.7%	89.3%	88.0%	12.0%
MATH-2414	53	28	25	15	10		52.8%	47.2%	60.0%	40.0%
GEOL-1305	35	11	24	21	3		31.4%	68.6%	87.5%	12.5%
PSYC-2317	31	7	24	15	9		22.6%	77.4%	62.5%	37.5%

Preliminary Enrollment Report Summer 2003

			COUNTS					PERCEN	ITS	
	Turned	Found	Did not find	Enrolled				Did not find		d at ACC
Course	Away	Another	Another	Yes	No		Another	Another	Yes	No
COSC-1301	33	10	23	14	9		30.3%	69.7%	60.9%	39.1%
ENGL-2342	38	17	21	19	2		44.7%	55.3%	90.5%	9.5%
ARTS-1311	21	1	20	14	6		4.8%	95.2%	70.0%	30.0%
COMM-1335	24	4	20	14	6		16.7%	83.3%	70.0%	30.0%
ECON-2302	38	18	20	16	4		47.4%	52.6%	80.0%	20.0%
SLNG-1404	28	8	20	13	7		28.6%	71.4%	65.0%	35.0%
CHEM-2423	27	8	19	8	11		29.6%	70.4%	42.1%	57.9%
GEOL-1403	21	2	19	15	4		9.5%	90.5%	78.9%	21.1%
ARTS-1317	19	1	18	13	5		5.3%	94.7%	72.2%	27.8%
HUMA-1301	20	2	18	16	2		10.0%	90.0%	88.9%	11.1%
MATH-1314	45	28	17	12	5		62.2%	37.8%	70.6%	29.4%
ARTS-2333	17	1	16	11	5		5.9%	94.1%	68.8%	31.3%
SOCI-1301	22	6	16	12	4		27.3%	72.7%	75.0%	25.0%
ARTS-1312	18	3	15	11	4		16.7%	83.3%	73.3%	26.7%
MATH-2413	38	24	14	9	5		63.2%	36.8%	64.3%	35.7%
BIOL-1323	18	5	13	11	2		27.8%	72.2%	84.6%	15.4%
MATD-0162	23	10	13	7	6		43.5%	56.5%	53.8%	46.2%
PHYS-2425	31	18	13	12	1		58.1%	41.9%	92.3%	7.7%
SOC-2743	18	5	13	8	5		27.8%	72.2%	61.5%	38.5%
ARTS-2347	14	3	11	8	3		21.4%	78.6%	72.7%	27.3%
MATH-1324	19	8	11	7	4		42.1%	57.9%	63.6%	36.4%
KINE-1101	10	0	10	6	4		0.0%	100.0%	60.0%	40.0%
KINE-1145	15	5	10	8	2		33.3%	66.7%	80.0%	20.0%
MATH-1316	12	2	10	8	2		16.7%	83.3%	80.0%	20.0%
MUSC-1327	12	2	10	9	1		16.7%	83.3%	90.0%	10.0%
PHYS-1311	11	1	10	10	0		9.1%	90.9%	100.0%	0.0%

Preliminary Enrollment Report Summer 2003

			COUNTS					PERCEN	ITS	
Course	Turned Away	Found Another	Did not find Another	Enrolled Yes	at ACC No		Found Another	Did not find Another	Enrolled Yes	d at ACC No
SPCH-1318	12	2	10	9	1		16.7%	83.3%	90.0%	10.0%
DNC-1641	10	1	9	8	1		10.0%	90.0%	88.9%	11.1%
PHYS-1312	10	1	9	7	2		10.0%	90.0%	77.8%	22.2%
PSYC-2306	9	0	9	8	1		0.0%	100.0%	88.9%	11.1%
DESL-1473	8	0	8	4	4		0.0%	100.0%	50.0%	50.0%
DNC-1631	10	2	8	5	3		20.0%	80.0%	62.5%	37.5%
PHYS-2426	50	42	8	8	0		84.0%	16.0%	100.0%	0.0%
ACCT-2301	20	13	7	4	3		65.0%	35.0%	57.1%	42.9%
ENGL-2328	9	2	7	6	1		22.2%	77.8%	85.7%	14.3%
KINE-1114	7	0	7	6	1		0.0%	100.0%	85.7%	14.3%
MATH-2412	18	11	7	6	1		61.1%	38.9%	85.7%	14.3%
MTRC-1402	8	1	7	2	5		12.5%	87.5%	28.6%	71.4%
ANTH-2351	7	1	6	6	0		14.3%	85.7%	100.0%	0.0%
ARTC-1321	7	1	6	4	2		14.3%	85.7%	66.7%	33.3%
DEVW-1413	15	9	6	3	3		60.0%	40.0%	50.0%	50.0%
DFTG-1409	7	1	6	3	3		14.3%	85.7%	50.0%	50.0%
DRAM-1351	9	3	6	5	1		33.3%	66.7%	83.3%	16.7%
HART-1407	8	2	6	3	3		25.0%	75.0%	50.0%	50.0%
PHTC-1311	7	1	6	2	4		14.3%	85.7%	33.3%	66.7%
WLDG-1425	6	0	6	5	1		0.0%	100.0%	83.3%	16.7%
AUMT-1445	8	3	5	4	1		37.5%	62.5%	80.0%	20.0%
CDEC-1417	8	3	5	1	4		37.5%	62.5%	20.0%	80.0%
DEVW-1403	7	2	5	3	2		28.6%	71.4%	60.0%	40.0%
ENGL-2322	6	1	5	5	0		16.7%	83.3%	100.0%	0.0%
FREN-1512	8	3	5	2	3		37.5%	62.5%	40.0%	60.0%
HART-1403	6	1	5	2	3		16.7%	83.3%	40.0%	60.0%

Preliminary Enrollment Report Summer 2003

			COUNTS					PERCEN	ITS	
	Turned	Found	Did not find	Enrolled				Did not find		d at ACC
Course	Away	Another	Another	Yes	No		Another	Another	Yes	No
ITSC-1325	5	0	5	3	2		0.0%	100.0%	60.0%	40.0%
KINE-1127	8	3	5	3	2		37.5%	62.5%	60.0%	40.0%
LGLA-1303	5	0	5	4	1		0.0%	100.0%	80.0%	20.0%
MUSC-2427	6	1	5	3	2		16.7%	83.3%	60.0%	40.0%
PHTC-1302	5	0	5	2	3		0.0%	100.0%	40.0%	60.0%
PHTC-1441	8	3	5	2	3		37.5%	62.5%	40.0%	60.0%
WLDG-1405	5	0	5	0	5		0.0%	100.0%	0.0%	100.0%
ACCT-2302	9	5	4	4	0		55.6%	44.4%	100.0%	0.0%
ACNT-1403	9	5	4	2	2		55.6%	44.4%	50.0%	50.0%
ARTS-2316	5	1	4	2	2		20.0%	80.0%	50.0%	50.0%
ARTS-2323	5	1	4	1	3		20.0%	80.0%	25.0%	75.0%
AUMT-2417	4	0	4	2	2		0.0%	100.0%	50.0%	50.0%
CHEM-2425	14	10	4	2	2		71.4%	28.6%	50.0%	50.0%
DESL-1373	5	1	4	3	1		20.0%	80.0%	75.0%	25.0%
DEVR-1303	5	1	4	2	2		20.0%	80.0%	50.0%	50.0%
ENGL-2311	5	1	4	3	1		20.0%	80.0%	75.0%	25.0%
HART-1441	6	2	4	0	4		33.3%	66.7%	0.0%	100.0%
IMED-1351	5	1	4	4	0		20.0%	80.0%	100.0%	0.0%
ITSE-2309	6	2	4	2	2		33.3%	66.7%	50.0%	50.0%
MATH-1351	4	0	4	2	2		0.0%	100.0%	50.0%	50.0%
PHTC-1449	6	2	4	2	2		33.3%	66.7%	50.0%	50.0%
SLNG-1445	16	12	4	1	3		75.0%	25.0%	25.0%	75.0%
WLDG-1417	4	0	4	2	2		0.0%	100.0%	50.0%	50.0%
WLDG-1428	5	1	4	2	2		20.0%	80.0%	50.0%	50.0%
WLDG-1434	6	2	4	2	2		33.3%	66.7%	50.0%	50.0%
WLDG-2413	4	0	4	3	1		0.0%	100.0%	75.0%	25.0%

Preliminary Enrollment Report Summer 2003

			COUNTS					PERCEN	ITS	
	Turned	Found	Did not find	Enrolled	at ACC		Found	Did not find	Enrolle	d at ACC
Course	Away	Another	Another	Yes	No		Another	Another	Yes	No
ARTC-1305	3	0	3	2	1		0.0%	100.0%	66.7%	33.3%
ARTS-2324	3	0	3	2	1		0.0%	100.0%	66.7%	33.3%
ARTS-2356	3	0	3	1	2		0.0%	100.0%	33.3%	66.7%
BCIS-1305	5	2	3	3	0		40.0%	60.0%	100.0%	0.0%
FREN-1511	5	2	3	0	3		40.0%	60.0%	0.0%	100.0%
GEOL-1445	3	0	3	1	2		0.0%	100.0%	33.3%	66.7%
HART-2431	3	0	3	1	2		0.0%	100.0%	33.3%	66.7%
HUDE-0111	4	1	3	2	1		25.0%	75.0%	66.7%	33.3%
JAPN-1512	4	1	3	3	0		25.0%	75.0%	100.0%	0.0%
KINE-1120	3	0	3	2	1		0.0%	100.0%	66.7%	33.3%
MATH-1350	7	4	3	2	1		57.1%	42.9%	66.7%	33.3%
PHTC-2343	6	3	3	1	2		50.0%	50.0%	33.3%	66.7%
RTF-1733	4	1	3	1	2		25.0%	75.0%	33.3%	66.7%
SMER-1401	3	0	3	0	3		0.0%	100.0%	0.0%	100.0%
WLDG-2406	3	0	3	3	0		0.0%	100.0%	100.0%	0.0%
WLDG-2433	4	1	3	2	1		25.0%	75.0%	66.7%	33.3%
WLDG-2440	4	1	3	3	0		25.0%	75.0%	100.0%	0.0%
WLDG-2441	3	0	3	1	2		0.0%	100.0%	33.3%	66.7%
ARTC-2347	2	0	2	1	1		0.0%	100.0%	50.0%	50.0%
AUMT-1405	3	1	2	1	1		33.3%	66.7%	50.0%	50.0%
BUSG-2371	3	1	2	2	0		33.3%	66.7%	100.0%	0.0%
COSC-2425	3	1	2	1	1		33.3%	66.7%	50.0%	50.0%
DESL-1393	4	2	2	1	1		50.0%	50.0%	50.0%	50.0%
DESL-1483	2	0	2	1	1		0.0%	100.0%	50.0%	50.0%
DFTG-1417	3	1	2	0	2		33.3%	66.7%	0.0%	100.0%
ENGL-2332	2	0	2	2	0		0.0%	100.0%	100.0%	0.0%

Preliminary Enrollment Report Summer 2003

			COUNTS					PERCEN	ITS	
Course	Turned Away	Found Another	Did not find Another	Enrolled Yes	at ACC No		Found Another	Did not find Another	Enrolle Yes	d at ACC No
GOG-2433	2	0	2	1	1		0.0%	100.0%	50.0%	50.0%
HART-1445	2	0	2	0	2		0.0%	100.0%	0.0%	100.0%
HRGY-1401	3	1	2	1	1		33.3%	66.7%	50.0%	50.0%
KINE-1118	2	0	2	0	2		0.0%	100.0%	0.0%	100.0%
KINE-1128	3	1	2	1	1		33.3%	66.7%	50.0%	50.0%
KINE-1138	2	0	2	1	1		0.0%	100.0%	50.0%	50.0%
KINE-2113	2	0	2	2	0		0.0%	100.0%	100.0%	0.0%
MLAB-2434	2	0	2	2	0		0.0%	100.0%	100.0%	0.0%
MUSC-1331	4	2	2	2	0		50.0%	50.0%	100.0%	0.0%
RSTO-1319	2	0	2	1	1		0.0%	100.0%	50.0%	50.0%
SMER-1431	2	0	2	1	1		0.0%	100.0%	50.0%	50.0%
WLDG-1491	3	1	2	1	1		33.3%	66.7%	50.0%	50.0%
ANTH-2301	1	0	1	1	0		0.0%	100.0%	100.0%	0.0%
ARTC-1317	2	1	1	1	0		50.0%	50.0%	100.0%	0.0%
ARTC-1345	2	1	1	1	0		50.0%	50.0%	100.0%	0.0%
ARTC-2305	1	0	1	1	0		0.0%	100.0%	100.0%	0.0%
ARTS-2317	1	0	1	0	1		0.0%	100.0%	0.0%	100.0%
ARTS-2326	1	0	1	1	0		0.0%	100.0%	100.0%	0.0%
ARTS-2334	1	0	1	0	1		0.0%	100.0%	0.0%	100.0%
AUMT-2428	2	1	1	1	0		50.0%	50.0%	100.0%	0.0%
CDEC-2424	2	1	1	0	1		50.0%	50.0%	0.0%	100.0%
CETT-1405	2	1	1	1	0		50.0%	50.0%	100.0%	0.0%
CETT-1445	1	0	1	1	0		0.0%	100.0%	100.0%	0.0%
COSC-1315	1	0	1	0	1		0.0%	100.0%	0.0%	100.0%
CRIJ-1306	1	0	1	1	0		0.0%	100.0%	100.0%	0.0%
CRIJ-1307	1	0	1	0	1		0.0%	100.0%	0.0%	100.0%

Preliminary Enrollment Report Summer 2003

			COUNTS					PERCEN	ITS	
Course	Turned	Found	Did not find	Enrolled				Did not find		d at ACC
Course	Away	Another	Another	Yes	No		Another	Another	Yes	No
DESL-0663	1	0	1	1	0		0.0%	100.0%	100.0%	0.0%
DESL-1383	2	1	1	0	1		50.0%	50.0%	0.0%	100.0%
DESL-1493	4	3	11	11	0		75.0%	25.0%	100.0%	0.0%
DNC-2641	1	0	1	11	0		0.0%	100.0%	100.0%	0.0%
DSAE-2337	2	1	1	1	0		50.0%	50.0%	100.0%	0.0%
HRGY-1409	2	1	1	0	1		50.0%	50.0%	0.0%	100.0%
HRGY-1491	2	1	1	1	0		50.0%	50.0%	100.0%	0.0%
IMED-1301	1	0	1	0	1		0.0%	100.0%	0.0%	100.0%
ITSE-1345	1	0	1	1	0		0.0%	100.0%	100.0%	0.0%
JAPN-1511	1	0	1	0	1		0.0%	100.0%	0.0%	100.0%
MUSC-1333	1	0	1	1	0		0.0%	100.0%	100.0%	0.0%
MUSP-1150	3	2	1	1	0		66.7%	33.3%	100.0%	0.0%
RNSG-2162	2	1	1	1	0		50.0%	50.0%	100.0%	0.0%
SLNG-1317	3	2	1	1	0		66.7%	33.3%	100.0%	0.0%
SMFT-1473	1	0	1	1	0		0.0%	100.0%	100.0%	0.0%
SMFT-2472	2	1	1	1	0		50.0%	50.0%	100.0%	0.0%
WDWK-1291	1	0	1	0	1		0.0%	100.0%	0.0%	100.0%
WDWK-1491	1	0	1	1	0		0.0%	100.0%	100.0%	0.0%
WLDG-1413	3	2	1	0	1		66.7%	33.3%	0.0%	100.0%
ACNT-2330	1	1	0	0	0		100.0%	0.0%		
ACNT-2376	1	1	0	0	0		100.0%	0.0%		
COSC-1320	4	4	0	0	0		100.0%	0.0%		
DEVR-1313	2	2	0	0	0		100.0%	0.0%		
FREN-2312	2	2	0	0	0		100.0%	0.0%		
IMED-1316	1	1	0	0	0		100.0%	0.0%		
MATH-1476	4	4	0	0	0		100.0%	0.0%		

Preliminary Enrollment Report Summer 2003

			COUNTS				PERCENTS			
Course	Turned Away	Found Another	Did not find Another	Enrolle Yes	d at ACC No		Found Another	Did not find Another	Enrolled Yes	l at ACC No
POFT-1231	1	1	0	0	0		100.0%	0.0%		
RADR-2335	1	1	0	0	0		100.0%	0.0%		
RNSG-2263	4	4	0	0	0		100.0%	0.0%	i	
RNSG-2402	3	3	0	0	0		100.0%	0.0%		
SLNG-1444	1	1	0	0	0		100.0%	0.0%		
WLDG-1435	1	1	0	0	0		100.0%	0.0%		
WLDG-1457	1	1	0	0	0		100.0%	0.0%		
Group Total	7,350	2,795	4,555	3,097	1,458		38.0%	62.0%	68.0%	32.0%



Preliminary Enrollment Report Summer 2003

9. Headcount Attrition History - Summer Terms 1999 - 2003

	Summer ² 1999		Summer 2000		Summer 2001		Summer 2002		Summer 2003	
	Number	%	Number	%	Number	%	Number	%	Number	%
Turned away from course			10,794	-6%	19,218	+78%	16,174	-16%	13,439	-17%
Found another section			4,925	45.6%	9,040	47.0%	6,398	39.6%	5,016	37.3%
Not enrolled in course			5,869	54.4%	10,178	53.0%	9,776	60.4%	8,423	62.7%
Took another ACC course			4,074	37.7%	6,971	36.3%	6,651	41.1%	5,785	43.0%
Took no other ACC course ¹			1,795	16.6%	3,207	16.7%	3,125	19.3%	2,638	19.6%

Note: "%" for "Turned away from course" is the percent change from previous year.

¹The value is the sum from "Took no other ACC course" from Table 7. Unduplicated student counts at course level.

² Data from Summer 1999 not available.